# APULSAFEEDEN B ENGINEERED PRODUCTS

# 02 Metallic

**ECLIPSE®** 

Eclipse pumps represent a dramatic advance in pump technology.

Combining proven design principles with state-of-the-art engineering; it is the most reliable, simple, and intuitive pump on the market today. Service only takes minutes, thus reducing process downtime and maintenance costs. It is commonly used for applications in industries such as chemical processing, petrochemical, and water treatment.



### **Applications**

pH control, odor control, acids, caustics, hydrogen peroxide, ammonia



### **Flow**

up to 0.45 gpm (1.7 lpm)



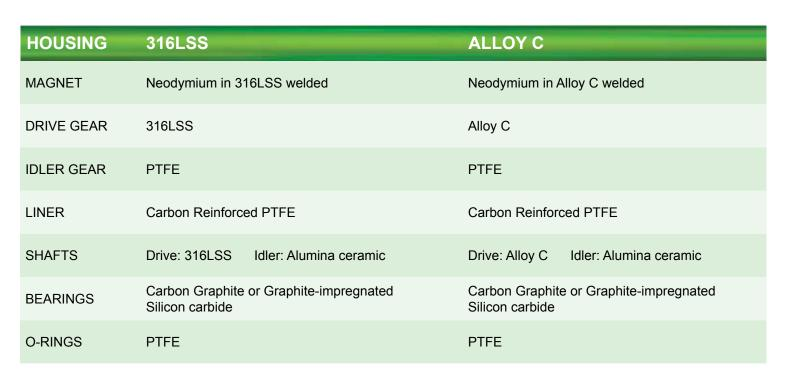
# **Differential Pressure**

up to 150 psi (10 bar)



### **Temperature**

up to 150°F (66°C) up to 200°F (93°C) with deration



Specifications	
Gear type	External spur gear
Bearing type	Sleeve bearing
Max differential pressure	150 psi (10 bar)
Max flow	0.45 gpm (1.7 lpm)
Max temp	up to 150°F (66°C), up to 200°F (93°C) with deration
Min temp	-40°F (-40°C)
Motor frame size	NEMA 56C IEC 63,71 B3/B14
Standards	ATEX, CE
Viscosity	1,000 cPs

### **Features & Benefits**

- Available in 316LSS or Alloy C for chemical resistance
- · Magnetically driven, eliminating the need for costly mechanical seals
- Patented renewable housing liner reduces repair costs
- · One-piece gear and shaft assembly eliminates common gear failures at the keyway
- · Designed for easy maintenance

### Zero Leakage

- · Sealless design
- · Zero emissions of hazardous or regulated chemicals

### **Built for the harshest environments**

- · Ideal fit for many medium to highly corrosive
- · Fully encapsulated magnets
- Superior chemical resistance

### Ease of maintenance

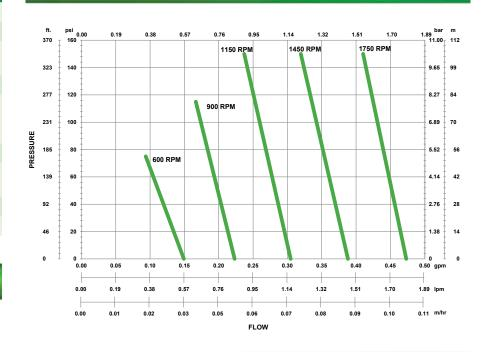
- · Front pull-out design
- · Quick and easy service
- · Piping and electrical stay in place
- Reduced downtime
- · More production
- KOPkit® (Keep on Pumping kit) saves time and money
- · Simplified orders and inventory

### **Controls**

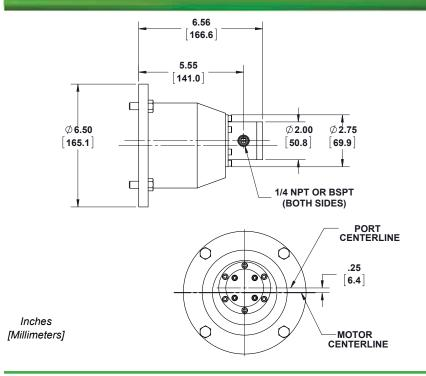
- VFD: motor speed
- · RV Controller: intelligent motor speed

# Spec Pulsafeeder. Get more than you expect.

## Performance (Inlet: 1/4" NPT, Outlet: 1/4" NPT, 1cPs, 1/4 HP / .18kW)



### **Dimensions**



The dimensions shown may differ depending on pump configuration.

### For More Information, Contact Your Authorized Pulsafeeder Engineered Products Distributor

### **Pulsafeeder Engineered Products**

2883 Brighton Henrietta Town Line Rd. Rochester, NY 14623

Phone: +1 (585) 292-8000

pulsa@idexcorp.com • pulsa.com

© Copyright 2015 Pulsafeeder. All rights reserved.

Pulsafeeder is an ISO 9001:2008 and 14001:2004 certified company.



