# \* PULSAFEEDER

**Process Control Instrumentation** 



# TABLE OF CONTENTS

Important Information When Placing An Order	3
Cooling Tower Controllers  MicroVision EX Series Controllers  MicroVision Series Controllers  MicroTrac Series Controllers	4-5 6 7
Boiler Controllers MicroVision Boiler Series Controllers	8
<b>Timers</b> MicroVision Series Timer	9
Accessories Flow Controllers Bowl Strainer Portable Testers for Conductivity Calibration Solutions Digital Glycol Feeders Corrosion Coupon Racks Coupons Contacting Head Water Meters Cooling Tower Applications—Valves - Solenoid & Motorized Ball Valves Boiler Applications—Valves - Motorized Ball Valves & Valve Packages Flow Control Valves Sample Cooler Bleed-Off Piping Sample Stream Parts	11 11 11 11 12 13 13 14 15 16 16 17 17
Parts ACT / ABC / PULSAtrol Flow Assembly Diagrams	18-19 20-21
Policies and Procedures Terms and Conditions	22-23 24-25

# IMPORTANT INFORMATION WHEN PLACING AN ORDER

1. Fax, mail or telephone orders directly to the Customer Service Department:

Pulsafeeder Incorporated—A Unit of IDEX Corporation

Standard Product Operations Main Office & Manufacturing Facility

27101 Airport Road, Punta Gorda, Florida, USA 33982-2462 E-Mail: ppgpulsaspo.cs@idexcorp.com

Telephone: 800-333-6677 or 941-575-3800 Fax: 800-456-4085 or 941-575-4085

www.pulsatron.com

2. Please have the following information available when placing an order:

Account Name Special Tags or Marks (if needed)

Billing Zip Code Item(s) Being Ordered Purchase Order Number Quantity of Each Item

Ship To Address Pricing

Payment Terms Shipping Information

- 3. Orders are entered upon receipt. Our ability to change in house orders is limited. Please be certain your orders are complete when placed. Any order cancellation or change request is subject to a cancellation fee.
- 4. Orders are assigned standard lead times based on the size of the order and product mix.

Orders requiring expedited shipping (sooner than the standard lead times) are subject to a expedite charge.

Unless the order clearly requests expedited shipping, the order will be treated as a routine order. When expedited shipping is requested a designated carrier must be selected. Orders that need to ship the same day must be received by 2:00 PM EST. Same day and next working day shipping is generally available for larger orders but not guaranteed, please verify with customer service. Pulsafeeder shall have no liability if it is unable to provide expedited shipping of an order.

- 5. Repairs and returns are coordinated through our Customer Service Department. All orders returned must have factory authorization and are subject to a 25% restocking charge for standard product
- 6. Other Locations:

#### **PULSAFEEDER-Europe**

Via Kennedy, 12-20090 Segrate—Milano–Italy Tel: +0039 377 706 6300

#### Far East (Office Only)

Room 3502-3504, Zhao Feng Plaza

No. 1027 Changning Rd Shanghai 200050, China Tel: 86-2163906367 Fax: 86-2163863338

#### IDEX India Private Ltd.

S14, First Floor Solitaire Corporate Park,

167, Guru Hargovindji Marg, Chakala

Andheri (East) Mumbai 400 093, India Tel: 91-22-66435500

Fax: 91-22-66780055

- Prices are subject to change without notice and are effective when order is accepted and acknowledged at point of shipment.
- When ordering, specify your P.O. number, model number, quantity, price, shipping and/or billing address and order date.
- Standard terms are NET 30 days from date of invoice for approved domestic accounts on open account and NET 60 days from date of invoice for approved international accounts.
- WE ACCEPT VISA AND MASTERCARD.
- PAYMENT BY CREDIT CARD WILL NOT RECEIVE AN ADDITIONAL DISCOUNT.
- All prices are FCA, Shippers Dock, Punta Gorda, FL.
- Custom product sales are final.
- Charges for export documentation may apply an very by requirements.
- Expedite fees may apply. Orders requiring expedited shipping (sooner than the standard lead times) are subject to an expedite charge
- · Fees for changes to or cancellation of orders may apply.
- Minimum factory order of \$30.
- Possession of price schedule does not guarantee right to purchase direct from factory.

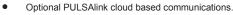
# MicroVision<sup>EX</sup>

**Cooling Tower Controllers** 

 $\label{eq:microVision} \begin{tabular}{l}{l}{\textbf{MicroVision}} \begin{tabular}{l}{\textbf{EX}} \begin{tabular}{l}{\textbf{MicroVision}} \begin{tabular}{l}{\textbf{EX}} \begin{tabular}{l}{\textbf{EX}$ 

#### **Features**

- Toroidal conductivity sensor.
- One-point calibration.
- Large easy to read color display.
- Lockable front cover.
- Multiple level security codes.
- Up to 10 digital inputs.
- Optional 4-20 mA analog outputs.
- Dry contact alarm output.
- Battery backup.
- USB data logging is standard:
  - Up to 2 years of data logging.
  - Upload/Download program settings.
  - Upgrades to the Operating System.







Conductivity Control		Programmable	Flow	Panel	Pump	Digital	PULSAlink	PULSAlink kit	T
Model Number	Probe Style	Timers	Switch	Mount	Mount	Inputs	Capable	Part No.	USE
MVECXXXPX-XXX-XXX	Torodial	3	No	No	0	5	No	N/A	Yes
MVECXXXPF-XXX-XXX	Torodial	3	Yes	No	0	5	No	N/A	Yes
MVECXXXPF-XXX-CZXXX	Torodial	3	Yes	No	0	5	No	N/A	Yes
MVECXXXPA-XXX-XXX	Torodial	3	Yes	Yes	0	5	No	N/A	Ye
MVECXXXPA-XXX-CZXXX	Torodial	3	Yes	Yes	0	5	No	N/A	Ye
MVECXXXPA-EXX-XXX	Torodial	3	Yes	Yes	0	5	Yes	Included	Ye
MVECXXXPA-ETX-XXX	Little Dipper PTSA	2	Yes	Yes	0	5	Yes	Included	Ye
MVECXXXPA-EPX-XXX	Pyxis PTSA	2	Yes	Yes	0	5	Yes	Included	Ye
MVECXXXPD-XXX-XXX	Torodial	3	Yes	Yes	1 to 3	5	No	N/A	Ye
MVECXXXPD-XXX-CZXXX	Torodial	3	Yes	Yes	1 to 3	5	No	N/A	Ye
MVECXXXPD-EXX-XXX	Torodial	3	Yes	Yes	1 to 3	5	Yes	Included	Ye
MVECXXXPD-EXX-CZXXX	Torodial	3	Yes	Yes	1 to 3	5	Yes	Included	Ye
MVEC5XXPF-XXX-XXX	Torodial	4	Yes	No	0	5	No	N/A	Ye
MVEC5XXPF-XXX-CZXXX	Torodial	4	Yes	No	0	5	No	N/A	Ye
MVEC5XXPA-XXX-XXX	Torodial	4	Yes	Yes	0	5	No	N/A	Ye
MVEC5XXPA-XXX-CZXXX	Torodial	4	Yes	Yes	0	5	No	N/A	Ye
MVEC5XXPA-EXX-XXX	Torodial	4	Yes	Yes	0	5	Yes	Included	Ye
MVEC5XXPD-EXX-XXX	Torodial	4	Yes	Yes	1 to 3	5	Yes	Included	Ye
MVEC5XXPD-EXX-CZXXX	Torodial	4	Yes	Yes	1 to 3	5	Yes	Included	Ye
MVEC5XXPA-ETX-XXX	Little Dipper PTSA	3	Yes	Yes	0	5	Yes	Included	Ye
MVEC5XXPA-ETX-XXX	Pyxis PTSA	3	Yes	Yes	0	5	Yes	Included	Ye
	I I JAIST TOA	J	103	103			103	iriciaaca	1 10
Conductivity and pH									
		Programmable	Flow	Panel	Pump	Digital	PULSAlink	PULSAlink kit	
Model Number	Probe Style	Timers	Switch	Mount	Mount	Inputs	Capable	Part No.	US
MVECPXXPF-XXX-XXX	Torodial	6	Yes	No	0	10	Yes	ACT-PULSALINK	
MVECPXXPF-XXX-CZXXX	Torodial	6	Yes	No	0	10	Yes	ACT-PULSALINK	Υe
MVECPXXPA-XXX-XXX	Torodial	6	Yes	Yes	0	10	Yes	ACT-PULSALINK	Υe
MVECPXXPA-XXX-CZXXX	Torodial	6	Yes	Yes	0	10	Yes	ACT-PULSALINK	Ye
MVECPXXPA-EXX-XXX	Torodial	6	Yes	Yes	0	10	Yes	Included	Ye
MVECPXXPA-ETX-XXX	Little Dipper PTSA	5	Yes	Yes	0	10	Yes	Included	Υe
MVECPXXPA-EPX-XXX	Pyxis PTSA	5	Yes	Yes	0	10	Yes	Included	Υe
MVECPXXPD-XXX-XXX	Torodial	6	Yes	Yes	1 to 3	10	Yes	ACT-PULSALINK	Υe
MVECPXXPD-XXX-CZXXX	Torodial	6	Yes	Yes	1 to 3	10	Yes	ACT-PULSALINK	Υe
MVECPXXPD-EXX-XXX	Torodial	6	Yes	Yes	1 to 3	10	Yes	Included	Υe
MVECPXXPD-EXX-CZXXX	Torodial	6	Yes	Yes	1 to 3	10	Yes	Included	Υe
Conductivity and ORF	)		•		•	•		•	
Conductivity and Ord	1	Programmable	I Flow	Panel	l Pump	Digital	PULSAlink	PULSAlink kit	_
Madal Novelace	Ducha Ctula	_	Switch	Mount				POLSAIIIK KIL	1
Model Number	Probe Style	Timers			Mount	Inputs	Capable		US
MVECOXXPF-XXX-XXX	Torodial	6	Yes	No	0	10	Yes	ACT-PULSALINK	Ye
MVECOXXPF-XXX-CZXXX	Torodial	6	Yes	No	0	10	Yes	ACT-PULSALINK	Ye
MVECOXXPA-XXX-XXX	Torodial	6	Yes	Yes	0	10	Yes	ACT-PULSALINK	
MVECOXXPA-XXX-CZXXX	Torodial	6	Yes	Yes	0	10	Yes	ACT-PULSALINK	Υe
MVECOXXPA-EXX-XXX	Torodial	6	Yes	Yes	0	10	Yes	Included	Ye
MVECOXXPA-ETX-XXX	Little Dipper PTSA	5	Yes	Yes	0	10	Yes	Included	Ye
MVECOXXPA-EPX-XXX	Pyxis PTSA	5	Yes	Yes	0	10	Yes	Included	Ye
MVECOXXPD-XXX-XXX	Torodial	6	Yes	Yes	1 to 3	10	Yes	ACT-PULSALINK	Ye
MVECOXXPD-XXX-CZXXX	Torodial	6	Yes	Yes	1 to 3	10	Yes	ACT-PULSALINK	Ye
MVECOXXPD-EXX-XXX  MVECOXXPD-EXX-CZXXX	Torodial Torodial	6	Yes Yes	Yes Yes	1 to 3 1 to 3	10 10	Yes Yes	Included	Ye

Conductivity pH and ORP									
		Programmable	Flow	Panel	Pump	Digital	PULSAlink	PULSAlink kit	
Model Number	Probe Style	Timers	Switch	Mount	Mount	Inputs	Capable	Part No.	USB
MVECPOXPF-XXX-XXX	Torodial	5	Yes	No	0	10	Yes	ACT-PULSALINK	Yes
MVECPOXPF-XXX-CZXXX	Torodial	5	Yes	No	0	10	Yes	ACT-PULSALINK	Yes
MVECPOXPA-XXX-XXX	Torodial	5	Yes	Yes	0	10	Yes	ACT-PULSALINK	Yes
MVECPOXPA-XXX-CZXXX	Torodial	5	Yes	Yes	0	10	Yes	ACT-PULSALINK	Yes
MVECPOXPA-EXX-XXX	Torodial	5	Yes	Yes	0	10	Yes	Included	Yes
MVECPOXPA-ETX-XXX	Little Dipper PTSA	4	Yes	Yes	0	10	Yes	Included	Yes
MVECPOXPA-EPX-XXX	Pyxis PTSA	4	Yes	Yes	0	10	Yes	Included	Yes
MVECPOXPD-XXX-XXX	Torodial	5	Yes	Yes	1 to 3	10	Yes	ACT-PULSALINK	Yes
MVECPOXPD-XXX-CZXXX	Torodial	5	Yes	Yes	1 to 3	10	Yes	ACT-PULSALINK	Yes
MVECPOXPD-EXX-XXX	Torodial	5	Yes	Yes	1 to 3	10	Yes	Included	Yes
MVECPOXPD-EXX-CZXXX	Torodial	5	Yes	Yes	1 to 3	10	Yes	Included	Yes
Programmable Timer Modes: Digital Input Assignments				s					
		<ul> <li>Percent Post Bleed</li> </ul>		<ul> <li>Pulse</li> </ul>		• #1 Flow S	witch		
	<ul> <li>28 Day –Biocide</li> </ul>		<ul> <li>Percent</li> </ul>		• #2 to 4 Dr	um Levels			
	• A			<ul> <li>Limit</li> </ul>		• #5 Water	Meter – Hall Eff	ect or Dry Contact	
		<ul> <li>Set Point Control Mo</li> </ul>	ode			• #6 & 7 Wa	iter Meter – Dry	Contact	
		• #8 9 & 10 Water Meter—Hall Effect or Dry Contact					ntact		

Digital Input Assignments

#1 Flow Switch

#2 to 4 Drum Levels

#5 Water Meter – Hall Effect or Dry Contact

#6 & 7 Water Meter – Dry Contact

#8, 9 & 10 Water Meter—Hall Effect or Dry Contact

MicroVision EX Pa	arts
Part Number	Description
12-600-00	Acc kit, Fuse, relay name lables, IOM
16-170-07	Probe Tee
16-170-08	Flow Assembly, Cond, Flow
04-080-01	Little dipper sensor kit, sensor and tee
04-000-21-1	Toroidal probe
04-060-00	pH probe
04-060-01	ORP probe
04-080-02	Pyxis sensor kit, Sensor and tee

MicroVision EX Accessories and Expansions				
Part Number	Description			
CK750	Check Valve Kit			
PC025	Cable, Cond, Flow - Extension Kit; 25 ft			
PC050	Cable, Cond, Flow - Extension Kit; 50 ft			
PC075	Cable, Cond, Flow - Extension Kit; 75 ft			
PC100	Cable, Cond, Flow - Extension Kit; 100 ft			
UGK-MILIN	4-20mA input Upgrade kit (1)			
UGK-MILOUT	4-20mA output Upgrade kit (1)			

# Microvision Cooling Tower Controllers

#### MicroVision Series

The MicroVision controller series features is innovative Toroidal sensor technology. Toroidal sensors are not susceptible to fouling and eliminate the need for routine cleaning and calibration.

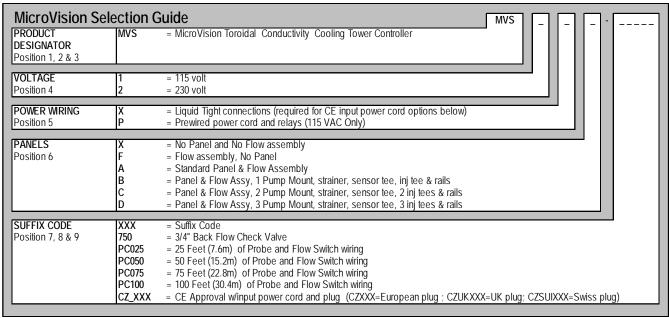
The MicroVision is designed specifically for cooling tower applications. The MicroVision is a microprocessor-based conductivity controller with selectable timer and dual biocide control.

The MicroVision controller comes standard with selectable timer, Dry contact/Hall Effect water meter input, dual biocide with pre-bleed, lockout, inhibitor interface, and four programmable start times per biocide, 4-20mA output, dry contact alarm output and 3 drum level inputs.

The base unit comes with the controller, toroidal sensor with signal cable, and a power cord. Pre-wired pigtails on the relays, and a pre-wired flow switch are available to make installation quick and easy. A 15' signal cable is standard, up to 100' optional, on models without a flow switch, and a 3' cable is standard on models with a flow switch.







MicroVision Parts				
Part No.	Description			
16-170-07	Probe Tee			
16-170-08	Standard Flow Assembly			

MicroVision Accessories and Expansions		
Part Number	Description	
CK750	Check Valve Kit	
PC025	Cable, Cond, Flow - Extension Kit; 25 ft	
PC050	Cable, Cond, Flow - Extension Kit; 50 ft	
PC075	Cable, Cond, Flow - Extension Kit; 75 ft	
PC100	Cable, Cond, Flow - Extension Kit; 100 ft	

# Microlife Cooling Tower Controllers

### **MICROtrac Series**

The MICROtrac controller series features is innovative Toroidal sensor technology. Toroidal sensors are not susceptible to fouling and eliminate the need for routine cleaning and calibration.

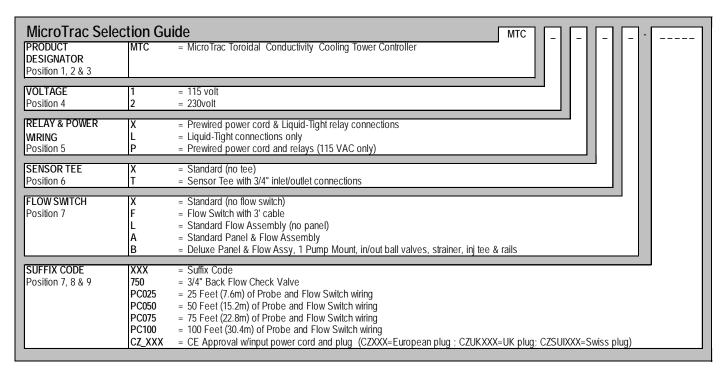
The MICROtrac measures the conductivity of the cooling tower recirculating water via a toroidal conductivity sensor. The controller activates two independent relay outputs based on bleed and a selectable feed mode of operation.

The MICROtrac controller comes standard with selectable rising or falling setpoint for open or closed loop control, water meter pulse input, percent timer, % post bleed timer and limit timer.

The base unit comes with the controller, toroidal sensor with signal cable, and a power cord. Optional features such as a sensor mounting tee, pre-wired pigtails on the relays, and a pre-wired flow switch are available to make installation quick and easy. A 15' signal cable is standard, up to 100' optional, on models without a flows witch, and a 3' cable is standard on models with a flow switch.







MicroTrac Parts			
Part No.	Description		
04-000-21-1	Toroidal sensor		
16-100-01	Flow switch		
16-170-07	Sensor Tee		

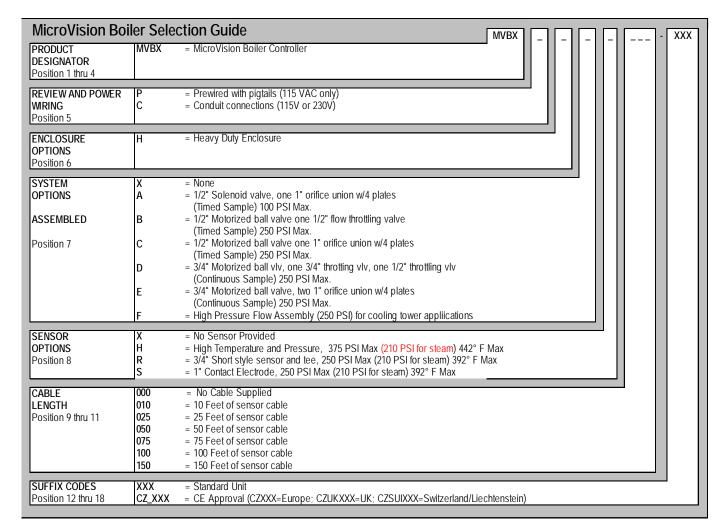
# Boiler Boiler Controllers

#### MicroVision Boiler Series

The MicroVision Boiler Controller delivers comprehensive boiler water control with 'plug & play' simplicity, at outstanding value. This latest addition to the MicroVision family of controllers is configured specifically for boiler water control, and utilizes intuitive software which provides simple set-up, while providing state of the art maintenance of the water in your boiler. Features of this device include a reliable temperature compensated conductivity probe, 5 output relays with selectable timers, scalable 4-20mA output to report conductivity, hall-effect and pulse water meter inputs and digital drum levels or a flow switch.







MicroVision Boiler Parts			
Part No.	Description		
CCBS-MVB	MicroVision Boiler Sensor - No Cross		

# Micro Vision Programmable Timers

#### MicroVision Timer

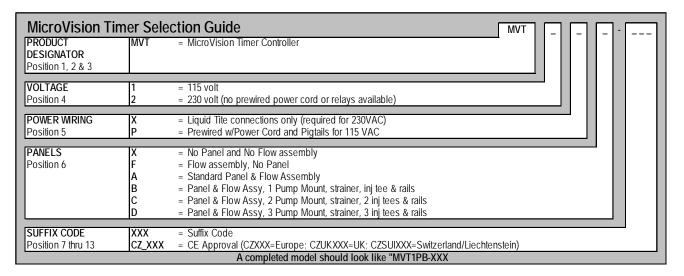
The MicroVision -Timer is a microprocessor-based selectable timer controlller. Designed specifically for timer based control applications, MicroVision Timer comes with the features and functions you need for accurate timer based control.

The MicroVision Timer comes standard with the five programmable digital inputs that can be programmed as Drum Level inputs, water meter inputs or a Hall effect input and five programmable timers for 28 day, pulse, percent, cycle and system alarm.

The base unit comes with the controller and a power cord. Optional features such as a pre-wired flow switch are available to make installation quick and easy. A 15' signal cable is standard, up to 100' optional, on models without a flow switch, and a 3' cable is standard on models with a flow switch.







# NOTES

### Flow Controller

The versatile Flow Controller may be used to establish flow/no- flow control of metering pumps in various applications. Each unit comes prewired with an eight-foot, three-wire power cord for easy installation. A test switch is also provided for manual circuit tests.



Pump Part Discount Applies on Flow Controllers

	Flow Controllers				
Model No.	Description				
FC2000	Flow Controller - Standard flow controller has 3/4 PVC threaded connections with 3/4"				
	PVC slip adaptors to use if needed. 1 GPM minimum flow required for activation				
FC2000C	Flow Controller - Standard flow controller w/ 1 PVC slip connectors;				
	1 GPM min. flow required for activation.				
	Available options for FC2000 & FC2000C:				
	Receptacle functions (Standardboth on with flow)				
1	Both on with no flow				
2	One on with flow, other on no flow				
3	One on with flow, other service				
4	One on with no flow, other service				

	Replacement Flow Assemblies
Part No.	Description

## **Bowl Strainer - Cooling Tower Applications**

The polypropylene bowl strainers ensure the controller's sensors are protected from debris in the sample stream piping. Rated 100 psi at 70°F.



	Bowl Strainers
Part Number	Description
12-069-62	3/4" Bowl Strainer (50 MESH)
12-069-64	3/4" Bowl Strainer (80 MESH)

# **Conductivity Testers**



Hand Held Conductivity Testers		
Model No.	Description	
HJ6BC	0-100, 0-1000, 0-10,000 μS/cm	
НЈ7В	0-50. 0-500. 0-5.000 uS/cm	

## **Calibration Solutions**




	Calibration Solutions		
Part No.	Description		
	Conductivity Solutions (500 ml bottles)		
20-016-26	2000 conductivity (6 pack)		
20-016-28	5000 conductivity (6 pack)		
20-016-00	500 conductivity (1 bottle)		
20-016-02	2000 conductivity (1 bottle)		
20-016-04	5000 conductivity (1 bottle)		
	pH Kit Solutions		
20-016-36	pH 4 buffer solution - 4 oz		
20-016-37	pH 4 buffer solution - 32 oz		
20-016-38	pH 7 buffer solution - 4 oz		
20-016-39	pH 7 buffer solution - 32 oz		
20-016-40	pH 10 buffer solution - 4 oz		
20-016-41	pH 10 buffer solution - 32 oz		
	ORP Kit Solutions		
20-016-42	ORP 100 mV buffer solution - 4 oz		
20-016-43	ORP 100 mV buffer solution - 32 oz		
20-016-44	ORP 465 mV buffer solution - 4 oz		
20-016-45	ORP 465 mV buffer solution - 32 oz		
	Calibration Kit / Tee		
12-043-58	Calibration Kit / Tee		

## Digital Glycol Feeders

Pulsafeeder's Digital Glycol Feeder provides a consistent operating pressure in closed loop systems. This allows a controlled percentage of glycol solution to be fed from the 55 gallon tank. The Digital Glycol Feeder is available in two models; the DGF1 for single loop and the DGF2 for dual loop systems. The control unit utilizes an 8-bit microcontroller for precise feed system control. The NEMA4X enclosure can be wired conduit or prewire for easy startup. The preplumbed assembly includes a pressure gauge, pressure switch, and pressure relief valve to prevent excessive pressure build up. A low liquid level switch with optional audible alarm prevents the gear pump from operating when the solution is low.



Controller Discount Applies on Digital Glycol Feeder



#### Accessories

#### Digital Glycol Feeder for Closed Loop Systems

Replacement Pumps		
Part No.	Description	
18-600-35	115V 60Hz 1.50GPM @ 100PSI	
18-600-42	115V 60Hz 3.75GPM @ 100PSI	
	Replacement Wand	
16-171-81-9	Wand, level, adjustable up to 34	
	Cables	
16-171-81-3	Cable, extension, 10' with connectors	
	Replacement Fuse	
05-052-18	Fuse, 16A, 250V, 5X20MM	
	Pressure Switches	
12-140-00	Standard pressure switch 30 - 50psi (adjustable to 80 psi)	
12-140-01	Low pressure switch to 5 - 10psi (adjustable to 35 psi)	
	Pressure Gauge	
12-130-01	Standard pressure gauge 0-100psi, liquid filled	
12-130-03	Low pressure gauge 0-30psi, liquid filled	

## **Corrosion Coupon Racks**

Our Corrosion Coupon Racks are hydrostatically tested for maximum system performance exceeding industry standards. These simple and reliable coupon test stations are typically installed on the side stream of re-circulating systems to allow for controlled testing of coupon samples. Samples are periodically removed and examined by a laboratory in order to calculate corrosion rates and other effects such as pitting and deposition.





Corrosion Coup	Corrosion Coupon Racks			
Model Number	Stations	Mount	Piping	Description
CCR20	2 Station	.25 " HDPE	3/4" PVC	3/4" PVC inlet ball valve
CCR20DF5	2 Station	Unistrut	3/4" black iron	Flow control valve 5 GPM (3/4" only)
CCR20DX7X8CF5	2 Station	Unistrut	3/4" black iron	3/4" brass gate valve 250 psi; Y strainer for 3/4" PVC;
				Flow control valve 5 GPM (3/4" only)
CCR20DXSX7	2 Station	Unistrut	3/4" black iron w/ SS Holder rod	3/4" brass gate valve 250 psi
CCR20X1X4X7	2 Station	.25 " HDPE	3/4" PVC	Quick release coupon holders (PVC only); PVC outlet
				ball valve; 3/4" hot/cold water flow meter, Max. 100 psi
				(7 bar) @ 130°F (54°C).
CCR20X1X7F5	2 Station	.25 " HDPE	3/4" PVC	Quick release coupon holders (PVC only); PVC outlet
				ball valve; Flow control valve 5 GPM (3/4" only)
CCR2D	2 Station	Unistrut	3/4" black iron	3/4" PVC inlet ball valve
CCR2X1X4X8A	2 Station	.25 " HDPE	3/4" PVC	Quick release coupon holders (PVC only); Y Strainer
				for 3/4" PVC; 3/4" hot/cold water flow meter, Max. 100
				psi (7 bar) @ 130°F (54°C).
CCR30	3 Station	.25 " HDPE	3/4" PVC	3/4" PVC inlet ball valve
CCR40DXSX7	4 Station	Unistrut	3/4" black iron w/ SS Holder rod	3/4" brass gate valve 250 psi
CCR40X1X4X7	4 Station	.25 " HDPE	3/4" PVC	Quick release coupon holders (PVC only); PVC outlet
				ball valve; 3/4" hot/cold water flow meter, Max. 100 psi
				(7 bar) @ 130°F (54°C).
CCR40X1X7F5	4 Station	.25 " HDPE	3/4" PVC	Quick release coupon holders (PVC only); Flow
				control valve 5 GPM (3/4" only); PVC outlet ball valve
CCR4DX7X8C	4 Station	Unistrut	3/4" black iron	3/4" brass gate valve 250 psi; Y Strainer for 3/4" black
CCR4DA/A8C	4 3(8(10))	UniStrut	J/T DIACK HUII	iron

# Coupon Rack Accessories



Coupon Rack Replacement Parts		
Part Number Description		
16-756-51-1	Quick Release coupon holder with hardware	
16-756-50	PVC and CPVC holder with hardware	
16-756-42	Steel on black iron holder with hardware	
33-022-16	3/4" hot/cold water flow meter	

Coupons for Corrosion Coupon Racks & Deposit Monitors	
Part Number	Description
03-220-10	Mild Steel
03-220-00	Copper
03-220-60	303 Stainless Steel
03-220-70	304 Stainless Steel
03-220-20	316 Stainless Steel
03-220-50	Nickel
03-221-30	Brass
03-221-40	Bronze
03-221-50	Aluminum

# Water Meters - Contacting Head Water Meters

#### Multi-Jet Meters:

3/4 in. to 2 in., are designed for use in conjunction with a pulse timer to proportionally control pumps, valves etc. Typical applications include water treatment in cooling tower and boiler systems, water chlorination, car washes and other industrial processes which require proportional control. The Multi-Jet chamber of the water meter assures accuracy over a wide range of flows with low head loss. To prevent wear and maintain accuracy the load is equally distributed on the impeller.

#### Turbine Meters:

3 inch to 6 inch operate continuously with exceptional accuracy. Each meter incorporates a highly efficient horizontal turbine that essentially floats on the water. The turbine is attached to a Tungsten steel shaft riding in Jewel bearings. The rotation of the turbine is transmitted through a magnetic drive to a sealed odometer register.



Lead Free Brass Contacting Water Meters - Cold Water			
Part Number	Rating	Size	Gallons Per Contact (GPC)
MTR100-G	.25 - 20 GPM	.625" x .75"	Less Reed
MTR101-G	.25 - 20 GPM	.625" x .75"	0.1 GPC
MTR102-G	.25 - 20 GPM	.625" x .75"	0.25 GPC
MTR103-G	.25 - 20 GPM	.625" x .75"	0.5 GPC
MTR104-G	.25 - 20 GPM	.625" x .75"	1 GPC
MTR107-G	.25 - 20 GPM	.625" x .75"	10 GPC
MTR300-G	.75 - 50 GPM	1" NPT	Less Reed
MTR301-G	.75 - 50 GPM	1" NPT	0.1 GPC
MTR302-G	.75 - 50 GPM	1" NPT	0.25 GPC
MTR304-G	.75 - 50 GPM	1" NPT	1 GPC
MTR307-G	.75 - 50 GPM	1" NPT	10 GPC
MTR400-G	1.5 - 100 GPM	1.5" NPT	Less Reed
MTR402-G	1.5 - 100 GPM	1.5" NPT	0.25 GPC
MTR404-G	1.5 - 100 GPM	1.5" NPT	1 GPC
MTR407-G	1.5 - 100 GPM	1.5" NPT	10 GPC
MTR504-G	2 - 160 GPM	2" NPT	1 GPC
MTR507-G	2 - 160 GPM	2" NPT	10 GPC

3/4" - 2" Meters have male Epoxy Coated NPT Bronze Bodies with unions, rated for 150 PSI max, 105 F max.

Brass Contacti	Brass Contacting Water Meters - Cold Water		
Part Number	Rating	Size	Gallons Per Contact (GPC)
MTR200-A	.5 - 30 GPM	.75" NPT	Less Reed
MTR201-A	.5 - 30 GPM	.75" NPT	0.1 GPC
MTR203-A	.5 - 30 GPM	.75" NPT	0.5 GPC
MTR204-A	.5 - 30 GPM	.75" NPT	1 GPC
MTR207-A	.5 - 30 GPM	.75" NPT	10 GPC

3/4" - 2" Meters have male Epoxy Coated NPT Bronze Bodies with unions, rated for 150 PSI max, 105 F max.

Turbine Contac	ting Water Meters - Co	old Water	
Part Number	Rating	Size	Gallons Per Contact (GPC)
MTR610	440 GPM	3" Flanged	100 GPC
MTR613	440 GPM	3" Flanged	1,000 GPC
MTR710	660 GPM	4" Flanged	100 GPC
MTR810	1650 GPM	6" Flanged	100 GPC
MTR813	1650 GPM	6" Flanged	1,000 GPC

3", 4" & 6" Meters have Epoxy Coated Ductile Iron Flanged Bodies, rated for 200 PSI max, 105 F max.

Water Meters get a pump accessory discount

# Solenoid Valves - Cooling Tower Applications



Standard Solenoid Valve



High Temp Solenoid Valve

Standard Solenoid Valves		
Part Number	Description	
12-072-62	2 Way N/C 1/4" Stainless Steel Body with tefon Seat. 150 psi MOPD at 160 <sup>0</sup> F. 120/60, 110/50 volt - ASCO vlv	
12-072-53	2 Way N/C 1/2" NPT Brass Body. 0 psi min - 150 psi MOPD at 180 <sup>0</sup> F. 120/60, 110/50 volt - ASCO vlv	
12-072-54	2 Way N/C 3/4" NPT Brass Body. 0 psi min - 150 psi MOPD at 180 <sup>0</sup> F. 120/60, 110/50 volt - ASCO vlv	
12-072-55	2 Way N/C 1" NPT Brass Body. 0 psi min - 150 psi MOPD at 180 <sup>0</sup> F. 120/60 volt - ASCO vlv	
12-072-56	2 Way N/C 1" NPT Brass Body. 5 psi min - 150 psi MOPD at 180 <sup>0</sup> F. 120/60, 110/50 volt - ASCO vlv	
12-072-57	2 Way N/C 1 1/2" NPT Brass Body. 0 psi min - 150 psi MOPD at 180 <sup>0</sup> F. 120/60 volt - ASCO vlv	
12-072-58	2 Way N/C 1 1/2" NPT Brass Body. 5 psi min - 150 psi MOPD at 180 <sup>0</sup> F. 120/60 volt - ASCO vlv	
12-072-59	2 Way N/C 2" NPT Brass Body. 5 psi min - 150 psi MOPD at 180 <sup>0</sup> F. 120/60 volt - ASCO vlv	
	High Temp Solenoid Valves	
12-072-60	2 Way N/C 1/2" NPT Brass Body. 1 psi min - 125 psi MOPD at 353 <sup>0</sup> F. 120/60 volt - ASCO vlv	
12-072-61	2 Way N/C 3/4" NPT Brass Body. 2 psi min - 125 psi MOPD at 353 <sup>0</sup> F. 120/60, 110/50 volt - ASCO vlv	
12-048-00	2 Way N/C 1/2" Brass Body, PTFE. 0 psi differential, 100 psi @ 356 <sup>0</sup> F. 115 VAC.	
12-056-00	2 Way N/C 3/4" Brass Body, PTFE. 0 psi differential, 100 psi @ 356 <sup>0</sup> F. 115 VAC.	

# **Motorized Ball Valves**



EC Series Motorized Valve

EC Series - Motorized Valves		
Part Number	Description	
	Motorized Valves for Cooling Tower Applications  Low differential pressure applications. Brass bodies. Spring return.	
12-045-00	1/2" NPT (25 psi maximum)	
12-054-10	3/4" NPT (25 psi maximum)	
12-057-00	1" NPT (15 psi maximum)	

## Motorized Ball Valves & Valve Packages - Boiler Applications

Materials of construction: Solenoid Valves are bronze body with stainless steel pilot and valves; Motorized Ball Valves are carbon steel body with 316 stainless steel ball and stem; Throttling Valves are carbon steel body and valve; and Orifice Unions are carbon steel union with stainless steel plates.



Throttling Valve

Valve Packages		
Timed Sample Systems		
Part Number	Description	
16-896-00	Up to 100 psi	
	Package includes 1/2" solenoid valve (12-048-00) and 1" orifice	
	union with 4 orifice plates (12-012-00 and 12-013-50).	
16-896-04	Up to 300 psi	
	Package includes 1/2" motorized ball valve with heavy duty 90	
	degree actuator (16-892-00) and 1/2" flow throttling valve (12-046-01).	
16-896-08	Up to 450 psi	
	Package includes 1/2" motorized ball valve with 360 degree actuator	
	(16-892-02) and 1" orifice union with 4 orifice plates (12-012-00 and 12-013-50).	
	Valve Packages	
	Continuous Sample Systems	
16-896-02	Up to 100 psi	
	Package includes 3/4" solenoid valve (12-056-00) and two 1" orifice	
	unions with 4 orifice plates each (12-012-00 and 12-013-50).	
16-896-06	Up to 300 psi	
	Package includes 3/4 motorized ball valve with 90 degree actuator	
	(16-892-01), 3/4 flow throttling valve (12-055-01), and 1/2" flow throttling	
	valve (12-046-01).	
16-896-10	Up to 425 psi	
	Package includes 3/4" motorized ball valve with 360 degree actuator (16-892-04)	
	and two 1" orifice unions with 4 orifice plates each (12-012-00 and 12-013-50).	
Available option	1:	
-2	230 VAC service	

Note: Materials of construction: Solenoid Valves are bronze body with stainless steel pilot and valves; Motorized Ball Valves are carbon steel body with 316 stainless steel ball and stem; Throttling Valves are carbon steel body and valve; and Orfice Unions are carbon steel union with stainless steel plates.



Motorized Ball Valve

Motorized Ball Valves		
Part Number	Description	
16-892-00	1/2" motorized ball valve (10-75 Worcester Actuator)	
16-892-01	3/4" motorized ball valve (10-75 Worcester Actuator)	
16-892-02	1/2" motorized ball valve (10-36 Worcester Actuator)	
16-892-04	3/4" motorized ball valve (10-36 Worcester Actuator)	
Available option:		
-2	230 VAC service	
Part Number	Description	
12-040-00	Worcester 10-75 actuator only	
12-040-10	Worcester 10-36 actuator only	

Motorized Ball Valve Parts		
Part Number	Description	
12-043-00	Worcester 1/2" steam rated ball valve only	
12-051-00	Worcester 3/4" steam rated ball valve only	
12-049-00	Mounting kit for 12-051-00 & 12-040-00	

# Flow Control Valves - Boiler Applications

Orifice Plates

Flow control valves maintain sufficient back pressure in boiler blowdown lines in order to prevent flashing and to ensure adequate blowdown rates. The orifice union includes four plates, 1/16", 1/8", 1/4" and a 5/16". Flow control valves include an indicate an indicate and a solution indicates.



Union

Flow Control Valves		
Part Number	Description	
12-075-01	3/8" valve (300 psi maximum)	
12-046-01	1/2" valve (300 psi maximum)	
12-055-01	3/4" valve (300 psi maximum)	

Orifice Unions & Orifice Plates	
Part Number	Description
12-012-00-1	1" orifice union with set of (4) orifice plates
12-013-50	Set of four orifice plates

# Sample Cooler

Pulsafeeder's Sample Cooler part number 12-066-00 is a safe method of withdrawing water from boilers, steam lines or tanks containing chemicals and for cooling the withdrawn liquid for subsequent chemical analysis.



Sample Coolers		
Part Number	Description	
12-066-00	Sample Cooler	

## Bleed-Off Piping Assembly - Cooling Tower Applications

The pre-plumbed bleed-off assemblies make installation of a cooling tower bleed valve easy. The assemblies include a solenoid valve, Y strainer and a brass shutoff valve.



Bleed-off Piping Assembly		
Part Number	Part Number Description	
	Includes SVC solenoid valve, steel Y-strainer, and brass shutoff valve.	
16-900-18	3/4"	
16-900-12	1"	

## Sample Steam Parts

Sample Stream Parts		
Part Number	Description	
12-069-00	3/4" Clear PVC Y-strainer	
12-070-00	Replacement mesh for 12-069-00	
12-072-00	3/4" PVC ball valve	
16-810-00	2 stage injection manifold	
16-810-03	3 stage injection manifold	
16-810-08	5 stage injection manifold	
04-300-08	Sample valve assembly	

# PUSAITO R ACT / ABC Parts

ACT / ABC Parts (101/102 only)		
Part Number	Description	
08-986-05	Power supply board assembly, ETL/CE	
ACT Parts (101/1	02 only)	
Part Number	Description	
08-986-06	Limit timer board assembly	
	,	
ABC Mother Boa	rd Panel Assemblies, Complete	
Part Number	Description	
15-920-28	Panel assembly ABC102	
ACT Flow Assem	blies, Complete	
Part Number	Description	
16-596-20	Flow assembly, with flow switch conductivity (no sensor)	
ACT Flow Assem	bly Components	
Part Number	Description	
03-093-00	Male adaptor, 3/4"	
03-096-62-E	Elbow tee, 3/4"	
04-300-08	Sample valve assembly	
03-096-56-E	Tee, sensor	
03-096-52-E	Tee, flow, clear	
03-005-05	O-ring, 1 1/2" ID, 1 3/4" OD, 1/16" Thk (tee)	
03-005-04-2	O-ring, 15/16" ID, 1 1/8" OD, 3/32" Thk (sensor/ sensor holder)	
06-008-00-E	Coupling Nut	
03-096-71-E	Pipe Nipple, 3/4" x 3.00 long	
04-300-90	Flow Switch	
04-300-91	"CE" flow switch	
ACT Replacemen	t Sensor	
Part Number	Description	
04-600-02	Conductivity; Stainless Steel with 10' cable	
ABC Replacemen	nt Sensors	
Part Number	Description	
04-750-14-1	Conductivity (ABC50) only	
	In-Line type Max. Press. 250 psi, Max Temp. 400°F	
04-750-13-1	Conductivity (ABC101/102) only	
	In-Line type Max. Press. 250 psi, Max Temp. 400°F w/Temp. Comp.	
<u> </u>		

Daughter Cards			
Part Number	Description	Applicable Series	
08-985-05	Conductivity card	100	
08-985-50	Isolated pH card	100	
08-600-08	Dual pH/ORP card	All Series except 100	
08-600-18	Single pH card	All Series except 100	
08-600-12	Dual 4-20mA output card	All Series except 100	
08-600-13	Single 4-20mA output card	200/300/9200	
08-600-48	Serial line comm. card w/o 14.4K baud modem	9300/9500/9601	
08-600-59	Serial line comm. card w/ 14.4K baud modem	9300/9500/9602	

Mother Board	S	
Part Number	Description	Applicable Series
08-985-00-E	Mother board, 100 Series	100
08-600-14-2	Mother board with 2 line display	200/9200
08-600-50	Mother board for 2 line display	200/9200
08-600-15-2	Mother board with 8 line display	300/9300/9500/9600
08-600-52	Mother board for 8 line display	300/9300/9500/9601

Power Supply / Relay Boards		
Part Number	Description	Applicable Series
08-600-04-1	Relay board w/o dry contact option	200
08-600-04-2	Relay board w/o dry contact option	200/9200
12-042-78	Relay board w/o dry contact option	300
08-600-65-3	Relay board w/o dry contact option	400/9300/9500/9600

# PUISAITOI® Parts

Power Supply / Relay Boards		
Part Number	Description	Applicable Series
08-600-04-1	Relay board w/o dry contact option	200
08-600-04-2	Relay board w/o dry contact option	200/9200
12-042-78	Relay board w/o dry contact option	300
08-600-65-3	Relay board w/o dry contact option	400/9300/9500/9600

Kits, Power Supply / Relay Boards		
Part Number	Description	Applicable Series
12-042-71	Kit, Power supply/relay board complete	100
12-042-77	Kit, Relay board complete	200/9200
12-042-72	Kit, power supply board w/ cables to relay board	200/300/9200
12-042-78	Kit, Relay board complete	300
12-042-83	Kit, Relay board complete	9300/9500/9600

Relays		
Part Number	Description	Applicable Series
10-001-08-E	Relay, AC/IO, module, plug-in/screw mounting	200/300/9200
10-001-12	Relay, SPDT, 10A, 12VDC coil, mech., plug-in	All Series except 100

Complete Flow Assemblies		
Standard Flow Assemblies		
Part Number	Description	
16-596-00	Flow assembly, with flow switch (no sensor)	
16-596-02	Flow assembly, with flow switch for pH or ORP (no sensor)	
16-596-08	Flow assembly, with flow switch for pH/ORP/Cond (no sensors)	
16-596-12	Flow assembly, with flow switch for pH/Cond or ORP/Cond (no sensors)	
16-596-22	Flow assembly, with flow switch for conductivity (no sensor)	

"CE" Flow Assemblies (R1)		
Part Number	Description	
16-596-03	Flow assembly, with flow switch for pH or ORP (no sensors)	
16-596-05	Flow assembly, with flow switch for pH/ORP (no sensors)	
16-596-13	Flow assembly, with flow switch for pH/Cond or ORP/Cond (no sensors)	
16-596-23-1	Flow assembly, with flow switch for conductivity (no sensor)	

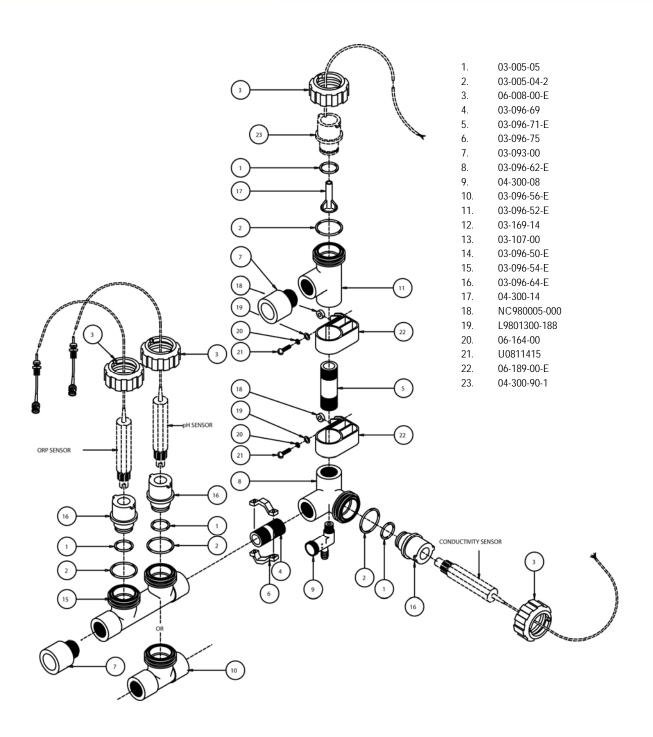
Series MC9000 Replacement Sensors		
Part Number	Note:	Application
04-600-92-1	MC9000 Stainless steel electrodes, 12" cable terminated w/DIN plug.	Conductivity
04-600-92-2	MC9000 Stainless steel electrodes, 120" cable terminated w/DIN plug.	Conductivity or Make-up
04-600-93-1	MC9000 CE approved, Stainless steel electrodes, 12" cable terminated w/Liquid Tight.	Conductivity
04-600-93-2	MC9000 CE approved, Stainless steel electrodes, 120" cable terminated w/Liquid Tight.	Conductivity or Make-up
04-000-00	MC9000 Epoxy body, dual junction, 42mm extension w/3 ft. cable.	pН
04-000-01	MC9000 Epoxy body, dual junction, 42mm extension w/10 ft. cable.	pН
04-000-10	MC9000 Epoxy body, platinum band, single junction, 42mm extension w/3 ft. cable.	ORP
04-000-11	MC9000 Epoxy body, platinum band, single junction, 42mm extension w/10 ft. cable.	ORP
04-300-92	Flow switch, 3/4" with 18" cable terminated with DIN plug.	Flow
04-300-94	Flow switch, 3/4" with 120" cable terminated with DIN plug.	Flow
04-300-93	Flow switch, CE approved, 3/4" with 18" cable terminated w/Liquid Tight.	Flow

Series MB9000 Replacement Sensors		
Part Number	Note:	Application
04-750-18	MB9000 Series replacement sensor. S. S. electrodes.	Conductivity
04-048-00	MB9000 Series replacement sensor. S. S. body, 10' cable.	рН
04-400-50	MB9000 Series replacement sensor. Kynar body, 3' cable.	pH, Self Cleaning

MC9500 & MB9600 Accessories	
Single Point Level Wands	
Part Number	Description
16-171-81-2	Adjustable to 26" with 3 ft. cable
16-171-81-1	Adjustable to 42" with 3 ft. cable
16-171-81-4	Adjustable to 60" with 3 ft. cable

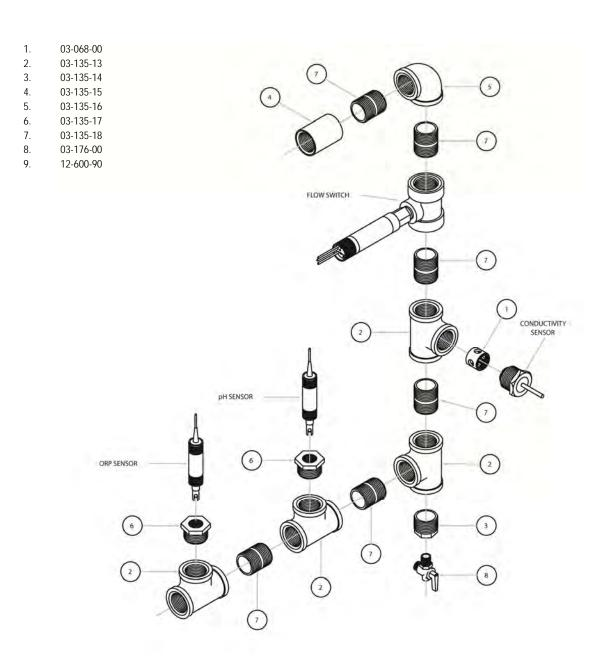
Kits, Fuse / Spare Parts		
Part Number	Description	Applicable Series
12-450-01	Kit, fuses (1A, 125V and 5A, 125V) and jumpers	100
12-450-04	Kit, fuses (5A 250V slo-blo) and jumpers	100
12-042-62	Kit, fuse, 5A, 125V, rectangular (pkg. of 5)	200/300/9200
12-042-62-1	Kit, fuse, 5A, 250V, round (pkg. of 5)	200/300/9200
12-450-00	Kit, fuses (1A, 250V and 5A, 250V) and jumpers	200/300/9200
12-042-62-2	Kit, fuse, 5A, 250V, slo-blo, round (pkg. of 5)	All Series except 100
12-450-03	Kit, fuses (1A & 5A, 250V, slo-blo) and jumpers	All Series except 100

# Flow Assembly Parts Diagram



Drawing #1

# Hi-Pressure Flow Assembly Parts Diagram



Drawing #2

#### **Policies and Procedures**

#### 1. Manufacturer's Equipment Warranty

- a. Pulsafeeder warrants all pumps and controllers of its manufacture to be free of defects in material or workmanship. Liability under this policy extends for 24 months from the date of shipment. The manufacturer's liability is limited to repair or replacement of any failed equipment or part which is proven defective in material or workmanship upon manufacturer's examination. This warranty does not include removal or installation costs and in no event shall the manufacturer's liability exceed the selling price of such equipment or part.
- b. The manufacturer disclaims all liability for damage to its products through improper installation, maintenance, use or attempts to operate such products beyond their functional capacity, intentionally or otherwise, or any other unauthorized repair. The manufacturer is not responsible for consequential or other damages, injuries or expense incurred through the use of its products.
- c. The above warranty is in lieu of any other warranty, whether expressed or implied. The manufacturer makes no warranty of fitness or merchantability. No agent of ours is authorized to provide any warranty other than the above.

#### 2. Pulsafeeder's Parts and Accessory Warranty

- a. Pulsafeeder, Inc. warrants parts and accessories provided to be free of defects in material or workmanship. Unless otherwise noted below, liability under this policy extends for 90 days from date of shipment from the factory when sold as service parts. (Replaceable elastomeric parts (PTFE) are expendable and are not covered by any warranty either expressed or implied.)
- b. This policy is extended to a full 12 months from the date of installation or 18 months from shipment from the factory whichever comes first on the following accessories;

Digital Glycol Feeders

Pre-Engineered Systems

Corrosion Coupon Racks

Analog Timers

Water Meters Flow Controllers
es are warranted for 24 months from date of shipment from the factory

- c. MicroTrac and MicroVision toroidal probes are warranted for 24 months from date of shipment from the factory when purchased in conjunction with the controller.
  - All other electrodes/probes and sensors are considered maintenance items and such are warranted for six (6) months from the date of shipment when purchased in conjunction with the controller.
  - Any electrodes/probes other than toroidal and sensors purchased as spare parts are warranted for 90 days from date of shipment.
- d. The manufacturer's liability is limited to repair or replacement of any failed equipment or part which is proven defective in material or workmanship upon manufacturer's examination. This warranty does not include removal or installation costs and in no event shall the manufacturer's liability exceed the selling price of such equipment or part.
- e. The manufacturer disclaims all liability for damages to its products through improper installation, maintenance, use or attempts to operate such products beyond their functional capacity, intentionally or otherwise, or any unauthorized repair. The manufacturer is not responsible for consequential or other damages, injuries or expense incurred through the use of its products.
- f. The above warranty is in lieu of any other warranty, whether expressed or implied. The manufacturer makes no warranty of fitness or merchantability. No agent of ours is authorized to provide any warranty other than the above.

#### 3. Process for All Returned Goods (Warranty Items)

a. Please contact our Technical Service Department to request a RMA (Return Material Authorization) number prior to returning any goods. The following information will be required:

Billing and ship-to address

Model number and serial number

Contact name and phone number

Reason for return

Purchase order (where applicable)

A packing slip will be provided to the shipper and MUST accompany the product being returned. Packages received without our proper packing list will be refused by the receiver.

- b. All material must be returned freight prepaid.
- c. All material must be properly packaged to prevent damage in shipment.
- d. All products used in a chemical application MUST accompany an MSDS
- e. All products MUST be wiped and flushed clean of any and all chemicals, solvents or buffers and be warranted to be safe for handling. You will be requested to acknowledge the condition of the product being returned on our packing list. Any product received that is deemed to be unsafe for handling or without this acknowledgement will be refused by our receiver.
- f. All warranty repairs will follow the 2 year warranty policy and will refer to the original purchase date.

#### 4. Non-Warranty Return Procedure (Charge Repair)

- a. If you are experiencing a concern with your Pulsafeeder product, first consult the distributor, dealer or Regional Sales Manager or the operation and maintenance manual for assistance. If service of your non-warranty unit is necessary, you must request a return material authorization. A RMA form will be issued and must be used as the packing list attached to the outside of the box. Please send the unit freight prepaid with the RMA number visibly displayed on the outside of the carton. All products MUST be wiped and flushed clean of any and all chemicals, solvents or buffers and be warranted to be safe for handling. You will be requested to acknowledge the condition of the product being returned on our packing list. Any product received that is deemed to be unsafe for handling or without this acknowledgement will be refused by our receiver.
- b. All products used in a chemical application MUST accompany an MSDS
- c.. The charges listed in the following table will apply.

Product	Repair Cost	
Pumps and Pump Accessories – within 5 years of sale date	Current List Price x .50 x Part Discount Multiplier	
Controllers and Controller Accessories within 5 years of sale date	Current List Price x .50 x Part Discount Multiplier	
Any item older than 5 years from date of sale	With purchase order, \$50 bench fee to evaluate. The \$50 bench fee may be applied towards repair cost of unit or towards a new controller	

#### **Policies and Procedures continued**

#### 5. Credit for Return of New, Unused Equipment

- a. No equipment will be accepted beyond six months after date of shipment from factory for credit.
- b. Only new, unused and undamaged standard equipment will be accepted for return to stock.
- c. All credits are based on evaluation and acceptance of material as new and unused by Pulsafeeder. You will be requested to acknowledge the condition of the product being returned on our packing list. Any product received that is deemed to be unsafe for handling or without this acknowledgement will be refused by our receiver.
- d. A restocking fee of 25% will apply to returned goods. When a PO is provided for a replacement item at the time of the return request the restocking fee will be 15%. Note: any product mounted on a panel or skid will be charged a 50% re-stocking fee.
- e. A request for a Returned Material Authorization (RMA) number must be made prior to returning product to Pulsafeeder.
- f. All equipment shall be returned with the RMA Packing List form attached to the outside of the box.
- g. If any chemical, solvent or buffer has been introduced into the product it must be wiped and flushed clean of any and all substances prior to returning to Pulsafeeder.
- h. All material shall be returned freight prepaid.
- i. Private label products or Engineered Panel Mount Systems are not returnable.

#### 6. Pricing Errors

- a. Pulsafeeder does their very best to avoid errors in billing. You will receive a confirmation of your order within 24 hours of order entry. If upon review the customer feels there is a discrepancy, they should contact Pulsafeeder Customer Service as soon as possible to resolve.
- b. Should an invoice be received that the customer believes to have incorrect pricing, they should notify Pulsafeeder Customer Service to investigate.

#### 7. Missing Items

- a. If a product is received by the customer with an item missing the customer must notify Pulsafeeder Customer Service within 7 days of receipt of the product by the end user. A replacement item will be sent at no charge as quickly as possible.
- b. If a shipment is received by the customer with a line item missing they must notify Pulsafeeder Customer Service within 7 days of receipt of the product by the end user. If the customer had been billed for that item, a credit will be issued against the original Sales Order and a new Sales Order will be created for the replacement product.

#### 8. Damaged Items

- a. Should the customer receive an order that was damaged in transit, the customer must notify the carrier directly to initiate a claim on the day of delivery.
- b. Should the customer receive a product with damaged components due to improper packaging they should notify Pulsafeeder Customer Service within 7 days of receipt of product by end user. A replacement item will be sent at no charge as quickly as possible.

#### 9. Technical Support Services Available

a. Pulsafeeder'sSales Support teamavailableall yourand support. The principle mission of this group is to sell and support our customer base in a timely and effective manner. This includes the ability to provide in-field service training, assistance in start -up of our products and perform field repair of goods when required.

#### b. Scope

Pulsafeeder, Inc. factory Field Service Technicians are available throughout the World for field services on all Pulsafeeder products. Services include:

- i. Maintenance Training Seminars, including Classroom slide presentations and or Hands-on Training. The seminar will take approximately four to five hours, and if time permits minor repair and or adjustments may be made to the customer's pumps, controllers or accessories.
- ii. Pre-start up inspections and start up testing/calibration of pumps, controllers and accessories.
- iii. Field repairs of pumps controllers and accessories
- iv. Diagnosing and recommending solutions to systems problems.

Fee Schedule	Service Rate (1)
Field Repairs and Start-Ups	
Normal 8 hour day	\$125.00 / hour
Overtime (in excess of 8 hrs each day)	\$175.00 / hour
Sundays, National Holiday	\$225.00 / hour
Travel time to job site and return	\$115.00 / hour
Travel expenses (air fare, hotel, car and meals)	Chargeable to customer at cost.
Minimum charge	4 hour labor, plus travel time and expenses
End User Training Seminars	
Normal work day	\$1000.00 / day plus expenses (air fare, car rental, hotel and meals at cost)
Sundays, National Holiday	\$1800.00 / day plus expenses (air fare, car rental, hotel and meals at cost)

<sup>(1)</sup> All rates listed in this section are actual hourly and daily rates, not reference rates

#### **TERMS & CONDITIONS**

- 1 . AGREEMENT. The contract of sale resulting from Seller's documentation together with these terms and conditions ("Contract") constitutes the entire agreement between the parties hereto, except as modified in writing signed by both the Seller and Purchaser. The Seller is Pulsafeeder, Inc. and the Purchaser is identified in the Contract. Any terms in a purchase order, irrespective of their materiality, which are either different from or additional to Seller's conditions of sale, are objected to and are excluded unless the Seller expressly agrees in writing to such terms. Execution of such forms by Seller to accommodate Purchaser's procurement or accounting procedures or to evidence agreed up on change orders shall not be construed as assent to Purchaser's terms. Acceptance of the goods shipped shall constitute assent to Seller's conditions of sale. This Contract shall be binding up on Purchaser and Seller, and on their successors and assigns.
- 2 . PROPOSAL OR QUOTATION. A proposal shall not become binding up on Seller until it has been executed and returned by Purchaser. An oral quotation shall not be considered an offer: only a written confirmation thereof incorporating Seller's terms and conditions shall constitute an offer. All quotations are valid for 30 days unless stated different on the written quotation.
- 3. ORDER PLACEMENT. All orders shall be subject to acknowledgement by Pulsafeeders and shall be subject to Pulsafeeder's terms and conditions in effect on the date the order is accepted. No modifications to the terms and conditions referred to or contained in any request for proposal, order, or other document from a customer shall apply unless negotiated and approved via written documentation with Pulsafeeder SPO. Any order cancellation or change request is subject to a cancellation / change fee.

The minimum order amount is US\$30.00 net based on Pulsafeeders list prices in effect at the time the order is received.

All orders must be submitted with correct pricing and shipping information. Orders submitted without correct pricing and shipping information may be rejected or delayed.

- 4 . CREDIT. Credit terms of payment must have the approval of Seller's Credit Department and must be specified in writing on Seller's invoice or in the Contract. If Purchaser's credit is found by Seller to be unsatisfactory . Seller may rescind or terminate this contract. If at any time during the term of this contract purchaser's financial responsibility becomes impaired or unsatisfactory to Seller, Seller reserves the right to stop shipment on notification to Purchaser, project owner and surety with a demand for payment in advance or at time of delivery for future deliveries or to require other security satisfactory to Seller and in the absence thereof, to cancel the unfilled portion of the Contract. Seller will notify Purchaser promptly of its decision to stop shipments and give an advance notice to the extent this is possible. In the absence of credit terms, sales are for cash.
- 5. PAYMENT. Specific terms of payment for this order shall be set forth on the reverse side of this Contract or identified and appended hereto. Purchaser agrees to make payment at Seller's location specified in this Contract in lawful money of the United States. Purchaser further agrees to make all payments when due to Seller in accordance with the agreed terms of payment in this Contract without reference to Purchaser's agreement with or payments by the owner and with no right of retention.
- 6 . INTEREST AND COSTS. Purchaser agrees to pay interest at 1.5% per month (to the extent permitted by law) on all delinquent balances if and when assessed by Seller, and any attorney's fees or court costs arising out of and made necessary in collection of its obligation to Seller created by this Contract.
- 7 . TAXES. Any federal, state or local tax assessment, fee, duty or charge hereafter imposed on or measured by the products purchased hereunder shall be for Purchaser's account unless Purchaser furnishes Seller an acceptable exemption certificate from such tax, fee, duty or charge prior to shipment.
- 8 . FORCE MAJEURE. Seller shall make delivery in accordance with the terms of this Contract or within a reasonable time in the absence of any commitment, but Seller shall not be liable for delays or defaults in delivery caused by floods, fires, storms, or other acts of God, by war or act of public enemy (or civil disturbance), strikes, lock outs, shortages of labor or raw materials and supplies (including fuel) or production facilities, transportation service or equipment shortages or failures, action of any governmental authority or other conditions beyond Seller's reasonable control.
- 9 . CANCELLATION. If Purchaser desires to cancel or change any portion of this Contract, the purchaser must make such request in writing to Seller. Seller may, in its sole discretion, accept or reject any such request. If accepted, the Purchaser nonetheless must take delivery and make payment to Seller for all material manufactured and in process of manufacture at time of notice, and all special materials ordered at time of notice and for which Seller must take delivery, unless otherwise agreed by Seller in writing. All such materials must be removed from Seller's premises within 30 days after payment and payment will due at time of notice. Seller also reserves the right to make a cancellation charge in the event of cancellation by the Purchaser of an order placed in Seller's shipping schedule and acknowledged by Seller. **Any order cancellation is subject to a cancelation fee.**
- 10 . INSPECTION AND TESTING . Seller's standard specifications and tests apply to all orders. All charges for inspections or tests not regularly furnished are for Purchaser's account and subject to prior negotiation. All inspections shall be conducted at Seller's plant, and failure of Purchaser to avail himself of inspection privileges shall be deemed a waiver of such privileges.
- 11 . PRICES. Prices are subject to change without notice. Orders based on published prices and accepted for scheduled shipment will be invoiced at Seller's applicable price in effect on the scheduled date of shipment, unless otherwise specifically noted on the order acknowledgment. All prices will be in accordance with applicable government regulations. Orders specifying palletizing or special packaging will involve special charges.
- 12 . DELAYS. All orders are accepted subject to Seller's ability to make delivery at the time and in the quantities specified, and Seller shall not be liable for damages for failure to make partial or complete shipment or for any delay in making shipments. Purchaser shall be liable for any added expenses incurred by Seller because of Purchaser's delay in furnishing requested information to Seller, delay resulting from order changes by Purchaser, or delay in unloading shipments at delivery point.
- 13 . SHIPMENT. Seller will select method of shipment and routing when transportation charges are for account of Seller. When shipping instructions are specified by the Purchaser, all costs will be for the account of the Purchaser. The foregoing includes, but is not limited to, carriers charges for notification prior to delivery, demurrage, delay in unloading, diversion, or reconsignment. All shipments are Free Carrier (FCA) or EX Works( EXW) (Incoterms 2010) shippers dock Punta Gorda FL.

On all customer arranged freight (will advise) the customer has 48 hours after Pulsafeeder has advised them that the shipment is complete and ready for shipment to arrange pickup. If the shipment has not left Pulsafeeder within the 48 hour period the customer will be charged 1% of the shipment invoice value for each 24 hour period that the shipment remains at the Pulsafeeder facility. Pulsafeeder may also place the shipment in a public storage at the customer's expense and without liability to Pulsafeeder.

Unless the order clearly requests expedited shipping, the order will be treated as a routine order. When expedited shipping is requested a designated carrier must be selected. Orders that need to ship the same day must be received by 2:00 PM EST. Same day and next working day shipping is generally available for larger orders but not guaranteed, please verify with customer service. Pulsafeeder shall have no liability if it is unable to provide expedited shipping of an order.

- 14 . TITLE. Title to products transfers up on shipment from the Pulsafeeder facility according to FCA Shippers Dock or EXW Punta Gorda FL (Incoterms 2010). Purchaser is then responsible for proper protection of product, placement, compliance with all regulations and ordinances, and will indemnify Seller against all claims for personal injuries or property damage arising from the storage, use or handling of such products.
- 15 . IN TRANSIT CLAIMS. Claims for damage or shortage in transit must be made against the carrier by the owner of the shipment according to the FCA or EXW terms of the Contract. Purchaser has the responsibility to inspect shipments before or during unloading to identify any such damage or shortage and see that appropriate notation is made on the delivery tickets or an inspection report furnished by the local agent of the carrier in order to support a claim.
- 16 . CLAIMS. Notice of Claims against Seller hereunder for any reason, must be made to Seller in writing promptly after discovery and within any applicable warranty period. Failure to give such notice to Seller shall constitute a waiver by Purchaser of any right later to assert such a claim.
- 17 . RETURNS. Returned goods shall be accepted for credit only if in salable condition and only with evidence of Seller's prior written consent. Seller will assess charges for freight both ways and any costs necessary to restore such goods to the regular plant inventory . The amount of credit given will depend further up on the degree of salability of products accepted in opinion of Seller.
- 18 . PATENTS. Seller agrees to defend, and to protect Purchaser against loss or damage arising out of any legal action for patent infringement in connection with the manufacture of its products sold to Purchaser, provided Seller is notified promptly of any such action with complete information and is given an opportunity to defend.
- 19 . WARRANTY : LIMITATION OF LIABILITY. Seller warrants title to each individual product sold under this Contract and further warrants for a period of twenty four (24 ) months from ship date, but only to the extent and limit of the purchase price paid for such individual product, that such product conforms to the specifications set forth in the Contract and is free from defects in material and workmanship under normal service and use for which it was designed. Seller's sole obligation and Purchaser's exclusive remedy under this warranty shall be limited to one of the following, as selected by Seller: delivering to Purchaser a replacement for any product or part thereof determined by Seller to be defective, repairing such product or part, or refunding the purchase price (or an equitable portion thereof) paid for such product or part by Purchaser. SELLER MAKES NO WARRANTY OF FITNESS OR MERCHANTABILITY, AND NO OTHER WARRANTY, WHETHER EXPRESS OR ARISING BY OPERATION OF LAW, COURSE OF DEALING, USAGE OF TRADE OR OTHERWISE IMPLIED SHALL EXIST IN CONNECTION WITH SELLER'S PRODUCTS OR ANY SALE OR USE THERE OF. Purchaser must notify Seller promptly and within the warranty period of any claim under this warranty. Seller's warranty extends only to the first purchaser of a product from Seller or Seller's authorized distributor. All goods not manufactured by Seller are warranted only to the extent of the warranties of the original manufacturer. Seller disclaims any liability arising from tort, including strict liability, and Seller further disclaims any liability (whether arising under this or any other provision of this Contract or otherwise) for any costs (including costs of removal or replacement), liabilities, lost profits, loss of good will or any other general, special, incidental or consequential damages incurred by Purchaser in connection with this Contract or any product purchased there under.
- 20 . LAW . This order shall be governed by and shall be construed by the law of the State of New York .
- 21 . GOVERNMENTAL REGULATIONS. Seller warrants that no code, law, regulation or ordinance of the United States, a state or any other governmental authority or agency or any applicable Executive Order has been violated in the manufacture or sale of the items covered by this Agreement and warrants that the equipment, supplies, and/or articles covered thereby conform with all such requirements.
- 22 . NUCLEAR FINANCIAL PROTECTION. Purchaser agrees to procure and maintain, as available to it, nuclear energy liability insurance, in a form of policy approved by the Nuclear Regulatory Commission, and protection, as available, against liability for nuclear incidents not covered by such insurance through an indemnity agreement, as provided in Section 170 of the Atomic Energy Act of 1954, as amended, or any succeeding comparable statutory provision, and the regulations there under. Such financial protection shall be effective prior to the time any equipment purchased from us is used or installed at or in connection with any nuclear facility and shall cover us an insured party . To the extent that such financial protection is not suitable to Purchaser. Purchaser agrees to use its best efforts to cause such financial protection to be obtained by eligible parties. We will cooperate with Purchaser and representatives of the nuclear energy insurance syndicates in complying with all underwriting requirements and with those insurance recommendations which may be mutually agreed up on. Notwithstanding any representations or warranties made by us elsewhere in these conditions of sale, we shall not be responsible for any bodily injury or property damage liability or any other public liability for any nuclear incidents, whether or not in respect of or arising in connection with use or installation of our equipment at any nuclear facility or in connection with any such facility . Purchaser hereby assumes any liability which might otherwise be imposed up on us and agrees to indemnify us and hold harmless from any such liability and costs or expenses in connection therewith.

# NOTES

# **NOTES**



\*\*PULSAFEEDER\*\*
27101 Airport Road
Punta Gorda, FL 33982
Phone: +1(941) 575-3800
Fax: +1(941) 575-4085

www.pulsatron.com



An ISO 9001 Certified Company

PLM001 B17