


**EASY. RELIABLE. WORTH IT.** 

**SOLUTIONS:** LPG





## WORLD OF ANOVA

LPG / FUELS / OILS / LUBRICANTS / CHEMICALS

## ANOVA

#### THE ANOVA DIFFERENCE.

We believe in a safe, clean, efficient world where industrial resources are always accessible, anytime, anywhere. The way we're achieving this for each customer is by making tank monitoring...

#### EASY.

- Easy out-of-the-box
- Unparalleled industry expertise, and local support
- Mobile apps
- Integration with your ecosystem
- Hardware-as-a-Service (HaaS) option

#### RELIABLE.

- High-quality, purpose-built solutions
- Lifetime reliability

#### **WORTH IT.**

- Superior customer economics
- Clear and demonstrable ROI
- Deep, actionable insight
- Compelling risk reduction
- The best business value

### THE MOST TRUSTED TANK MONITORS

- Propane/LPG
- Fuels, oils, and lubricants
- Chemicals
- Industrial Gases
- Helium ISO, Mobile Assets, and Advanced PLC Systems
- Mobile, Satellite, C1/D1

## THE MOST ACTIONABLE TANK ANALYTICS SOFTWARE

- Software for you to manage, monitor, forecast, report and alert
- Mobile app for your field team
- Integrations for your business to deliver insight across your supply chain
- Mobile app for your customers to better engage, market direct, and enable information access

### REAL INDUSTRY EXPERTISE

- Responsive customer support experts, 24/7
- Global coverage with local field deployment and monitor maintenance teams
- Comprehensive training services
- Experienced integration services

### WORLDWIDE SERVICE UNIFIED SOLUTIONS. BUILT STRONG.

80+
COUNTRIES

2,000+
CUSTOMERS WORLDWIDE

800,000+
MONITOPED ASSETS

A unified software architecture connecting information from tanks, sensors, sites, containers, ISO and mobile assets, trucks, rail, and more with core and business services.

Designed and built for security, privacy, and compliance.

## DRIVE PROFITABILITY

## Unmonitored vs. Monitored PROFITABILITY BREAKDOWN

- 1. Monitor.
- 2. Assess data.
- 3. Action the insight.
- 4. Measure outcomes.

2100 Litres  CUSTOMER TANK  Tank Size: 2100 Litres  Annual Usage: 5040 Litres	30% FILL Unmonitored Tank	40% FILL Unmonitored Tank	60%FILL  Monitored Tank
LITRES DELIVERED  Number of Litres sold per delivery.	630 Litres Inefficient delivery	840 Litres Inefficient delivery	<b>1260 Litres</b> Efficient delivery
MARGIN Mark up of fuel price to customer.	0,45€	0,45€	0,45€
DELIVERY COST  Cost of product, labour, etc. to make a delivery to this customer's tank.	- 63,75€	- 63,75€	- 63,75€
GROSS PROFIT Profit after deducting costs of delivering to this customer's tank.	282,93€	377,24€	565,86€
ANNUAL STOPS  Number of stops made at this customer's tank location annually. Reducing annual stops impacts annual profit.	8	6	4
ANNUAL PROFIT  Note the increase in profit as a result of making an efficient delivery at the appropriate time.	1753,43€ PER UNMONITORED TANK PER YEAR PROFIT	1880,93€ PER UNMONITORED TANK PER YEAR PROFIT	2 008,43€  PER MONITORED TANK PER YEAR PROFIT


BETTER INSIGHT = BETTER TRUCK ROUTING = BETTER FOR OUR PLANET

Anova helped us map out and drive

\$1.4 million

in direct distribution cost savings by showing us the optimal locations to place our 10,000 tank monitors.

- Anova U.S. Customer



## ANOVA

#### THE ANOVA DIFFERENCE.

From avoiding runouts and driving new efficiencies in propane distribution, to optimizing operational and supply chain costs, Anova delivers benefits to customers at every level.



#### SUPPLY CHAIN COST REDUCTION

Operational optimisation to reduces costs and increase profitability without sacrificing service levels.



#### STOCKOUT PREVENTION

Forecasting and alerts to prevent inventory stockouts that results in production delays, fines, and loss of customers.



#### **MOBILE ASSET TRACKING**

Monitoring and tracking of assets in transit around the world to prevent product loss and create audit trails.



#### **DATA ANALYSIS**

Actionable insights to drive efficiencies, minimize capital costs, and prevent product loss.



#### **HEALTH & SAFETY**

Accurate data and instant notifications to quickly and safely address issues.



#### **SUSTAINABILITY**

Efficiency helps the environment with fewer road miles, reduced emissions, and spill prevention.

Anova has helped customers achieve a

#### **AVERAGE FILL RATE**

30% more than the industry average



## DRIVING EFFICIENCY AND SUSTAINABILITY



#### MEETING **SUSTAINABILITY GOALS**

#### LESS DRIVING. **LOWER EMISSIONS**

#### **CONSERVE ENERGY**

#### TAKING RESPONSIBILITY, **BEING RESPONSIBLE**

## **HOW WE DO IT**

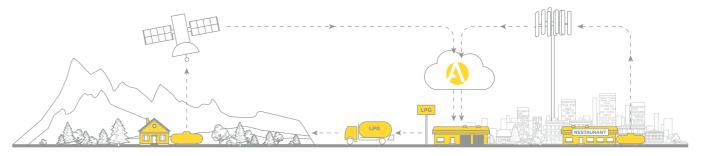
#### **COMMUNICATIONS**

No matter the location, terrain, or signal strength, Anova has the right LPWAN are available, depending on which communication network makes the most sense for your operation.

communication solution for your business. Cellular, satellite, and

SATELLITE for locations out of cellular range

CELLULAR / LPWAN



#### The Industry's Most Trusted

## **TANK MONITORING HARDWARE**

#### ANOVA UTM™

#### Anova Universal Tank Monitor™

The Anova Universal Tank Monitor (Anova UTM™) is an advanced and affordable, multi-input, intrinsically safe monitor that supports a wide variety of applications. With easy installation, clip-in cables, and the ability to monitor more than one tank or input, the Anova UTM helps drive better distribution profitability and customer service.

#### **WORKS UNIVERSALLY**

Supports multiple communication networks, applications, and measurements.

#### **EASY AND AFFORDABLE**

Great pricing either purchased or through Anova's Hardwareas-a-Service (HaaS) subscription model. Magnetic or 3M™ Dual Lock™ mounts, with easy installation verification via mobile app.

#### MONITORS MULTIPLE TANKS AT ONCE.

Monitor multiple tanks or a combination of measures on a single tank. Multiple inputs support a range of sensors such as tank level, pressure, meters, and others.

#### BASIC SPECIFICATIONS • SIM supports cellular LTE CAT-M1 w/ Radio 2G fallback (International) · NB-IoT optional · GPS optional Networks Multiple networks (International) Sensor Inputs • Multiple universal pluggable inputs • Level, pressure, meter, cylinder change-over, digital input Battery Life Designed for 15 years Daily reporting with half-hourly alarms Reporting Compliance IP66, FCC/IC/CE, Certified Intrinsically

BASIC SPECIFICATIONS

Sensor Inputs

Battery Life

Compliance

Reporting

SigFox, LoRa and Optional GPS

Up to 15 years

ATEX, Zone 0

Level (Integrated into float gauge)

IP67, RCM, CE, Sigfox Ready, IECEx,

#### **ANOVA 471**

#### Low cost, low-power LPG tank monitor with half-hourly alarms and daily reporting

The Anova 471 is a compact, cost-effective, long-life remote monitor that is easily installed directly onto the tank float gauge. It delivers accurate daily tank level readings via SigFox or LoRa with optional GPS location. The Anova 471 is intrinsically safe by design ensuring it is safe to install in any hazardous location.

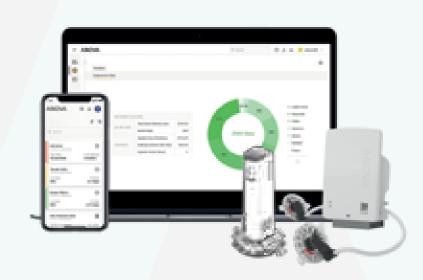
- Install in under 5 minutes
- · SigFox or LoRa wireless network support
- · Simple integration with third-party software, including major ERP vendors
- · Optional Device/tank tracking
- Half-hourly readings
- · Fully-warrantied with 15 year battery

# safe C1/D1; Zone 0, UL, ATEX, IECEx

## HaaS (HARDWARE-AS-A-SERVICE)

#### **Start Monitoring Now.** No Upfront Costs.

Bundle tank monitoring hardware, software, communications, and more into one easy, monthly subscription.



#### **INCLUDES:**

- √ Remote Monitoring Hardware Implement monitoring without purchasing a monitor
- ✓ Deployment Guidance Identify best locations to monitor for immediate ROI
- √ Communication and Hosting

High-security data transmission and storage

√ Software

Best-in-class tools to track and forecast usage

Empower your field and operations teams, and customers

✓ API Integration

Connections to ERPs and back-office systems

✓ World-Class Customer Support Expert technical help available 24/7

#### **EVERYTHING YOU NEED**

Monitors, software, communications, integration, and support.



#### LIFETIME REPLACEMENTS

Anova sends replacement monitors at no additional cost for the lifetime of the contract.



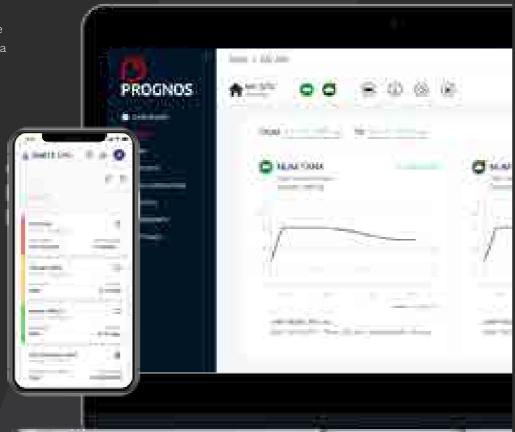
#### **PAYS FOR ITSELF**

Monitor more tanks, save on distribution costs, and drive rapid operational returns.

## ACTIONABLE SOFTWARE AND MOBILE APPS

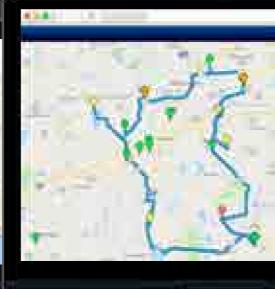
Leverage the industry's leading software solutions to ensure your monitoring data is accurate and up-to-date.

- Customizable reports and notifications to alert you of critical tank levels or rapid depletion of product
- Highly-scalable asset management tools supporting up to thousands of assets per customer
- Comprehensive data integration and exchange with dozens of ERP systems and other IT platforms
- Integrated mapping across multiple map applications
- Efficient delivery scheduling of drop-offs and pick-ups









## Engage customers directly with Anova's consumer app

## **MyTankApp**

Providing your customers with your own branded MyTankApp builds loyalty and gives you a direct line of customer communication.

- Build customer loyalty by making it easy for customers to do business with you
- Send ads, coupons, contracts, and more with direct marketing tools
- Customize with your logo and colours to build brand recognition
- Enable one-click delivery and service calls
- Communicate proactively with all will-call customers regarding deliveries



#### **Marketing Tools**

#### **Marketing Campaigns**

- Send any type of message to your users through the app: advertisements, newsletters, safety updates, coupons, etc.
- Create and manage campaigns with the easy-to-use desktop interface
- Upload graphics, HTML, or plain text to create the campaign
- Categorize users to target specific groups of customers







#### **Push Notifications**

 Customers can create alerts as reminders to attend to their tanks



## ANOVA

#### **TRANSFORM**

#### SOFTWARE AND SERVICES TO HELP YOU TRANSFORM YOUR BUSINESS AND DRIVE PROFIT:


- A comprehensive software and service to drive productivity and profitability.
- Our experts, your delivery data, and Anova's Transform analytics.
- Cycle through the Transform process, assess progress and drive new outcomes with each round. Review distribution and customer data with our five-step process, action insights from clearly presented next steps, evaluate outcomes, and benchmark progress in your industry.

#### **FIVE DETAILED ASSESSMENTS**











#### **1** Historical Analysis

• Comprehensive analysis of your historical delivery data quickly highlights the accounts with the highest potential ROI, if monitored, and other insights.

#### 2. District, Truck, and **Customer Profitability**

• Easily track performance by district, truck, and account, and other insights.

#### 3 Optimisation Strategy

- Identify the best locations to place your tank monitors for the highest returns
- · Pinpoint runout risks and avoid customer churn
- Optimise routes
- Reveal unprofitable accounts

#### 4. Align Operations

• Integrate delivery systems and track improvement.

#### **5.** Change Management Assessment

- Quantify your savings by tracking and reporting ongoing performance across multiple key indicators.
- Analyse unmonitored versus monitored performance, and account for seasonal adjustments.
- Map out a multi-year business plan, and more.



OUTCOMES

**Better Fill Efficiency** 

**Fewer Runouts** 

**Better Truck Use** More Delivered Volume

**COMPONENTS** 



**Store Data** 



**Perform Analysis** 



**Deliver Insight** 

Start Fill Efficiency



**Routing And** Vehicle Tracking

Enterprise Resource Planning

**Scheduling** 

**Forecasting** 



Improved Fill Efficiency



## EVERY SERVICE YOU NEED

## MORE THAN A VENDOR, WE ARE YOUR PARTNER

We partner with our customers to help them transform their businesses. Beyond the foundation of our trusted tank monitors, actionable software, and comprehensive integration services, our business intelligence and analytic tools, and services, help them digitize operations and drive profitability.



#### **INSTALLATION SERVICES**

Expert, efficient installations - for any scale project.

- Save time and labor while your team stays focused on daily operations
- Accurately capture valuable tank information, GPS location, and photographic documentation of every installation and upgrade performed
- Large deployments executed quickly and methodically, regardless of location or area size.
- Logistics only option, equip your team with Anova's advanced logistical and dispatching support, as well as installation mobile apps with step-by-step instructions.



#### **CUSTOMER SUPPORT**

**Three Layers of Expert Customer Support** 

#### **1.** Responsive Front-Line Support

- Equipment and Application Support
- Return Material Authorization (RMA)
- Troubleshooting
- Provided by your trained personnel or Anova

#### 2. Advanced Technical Support

- Advanced technical expertise and problem solving
- Provided by Anova Support technicians

#### 3. Flexible Custom Support

- · Change Requests
- · Code and system-level enhancement
- New software development



#### **TRAINING**

**Comprehensive Training for Your Staff** 

- Adapted to your needs
- Delivered by expert guides
- Built to drive maximum value from Anova products



#### **INTEGRATION**

Integrating the full-function Anova platform with your supply chain drives even greater:

- Cost reduction
- Runout avoidance, and Increased customer satisfaction

Integrate your ERP and back office systems with help from:

- Anova API
- Anova Integration Services



JD EDWARDS











14

## INSTALLATION SERVICES

#### **Realize Tank Monitoring Benefits Faster**

Anova expert installers save you time and labor, accurately capturing valuable tank information, GPS location, and photographic documentation of every installation and upgrade performed. Let your team focus on daily operations. Alternatively, use Anova's sophisticated logistical support with your own installers.

#### EXPERT DEPLOYMENTS

Gain peace-of-mind knowing that your monitors are installed correctly, and all necessary information is accurately captured for each tank and location.

#### FIFTICIENT AT ANY SCALE

Large deployments are done quickly and methodically, regardless of location or area size.

#### / LOGISTICS ONLY OPTION

Have your own team? Take advantage of Anova's advanced logistical and dispatching support, as well as installation mobile apps with step-by-step instructions (below).

#### START MONITORING RIGHT AWAY

Avoid slow roll outs and realize the benefits of tank monitoring quickly and easily utilizing Anova's team of trained, expert installers.

## We offer more.

Anova far exceeds the basics of remote telemetry. We offer more solutions to support our customer's success.

We offer solutions that empower our customers to fully digitize their operations and transform their businesses.

We offer straightforward, affordable options for utilizing our solutions.

We offer partnership, building relationships, and driving industry innovations through collaboration with our customers.

WHY ANOVA



**INDUSTRY INNOVATIONS** 




BUSINESS INTELLIGENCE and ANALYTICS

INSTALLATION SERVICES and HARDWARE-AS-A-SERVICE









TANK MONITORING HARDWARE CONNECTIVITY and LEVEL FORECASTING

SOFTWARE, MOBILE APPS and APIs



## **ABOUT US**

We are the leading global provider of IIoT solutions to remotely manage industrial assets. We have over 30 years of experience in the design, installation and maintenance of wireless hardware, software technologies and cloud-based analytics. With hundreds of thousands of devices monitoring cryogenic gases, LPG/propane, LNG, chemicals, oils, lubricants, fuels, and water, Anova is connecting the industrial world, for better.

For additional information, visit www.anova.com.

#### **GET IN TOUCH**

/ +351 239 791 090 / enquiry@anova.com

/ anova.com

in 🕑 🖸 anovasolutions







