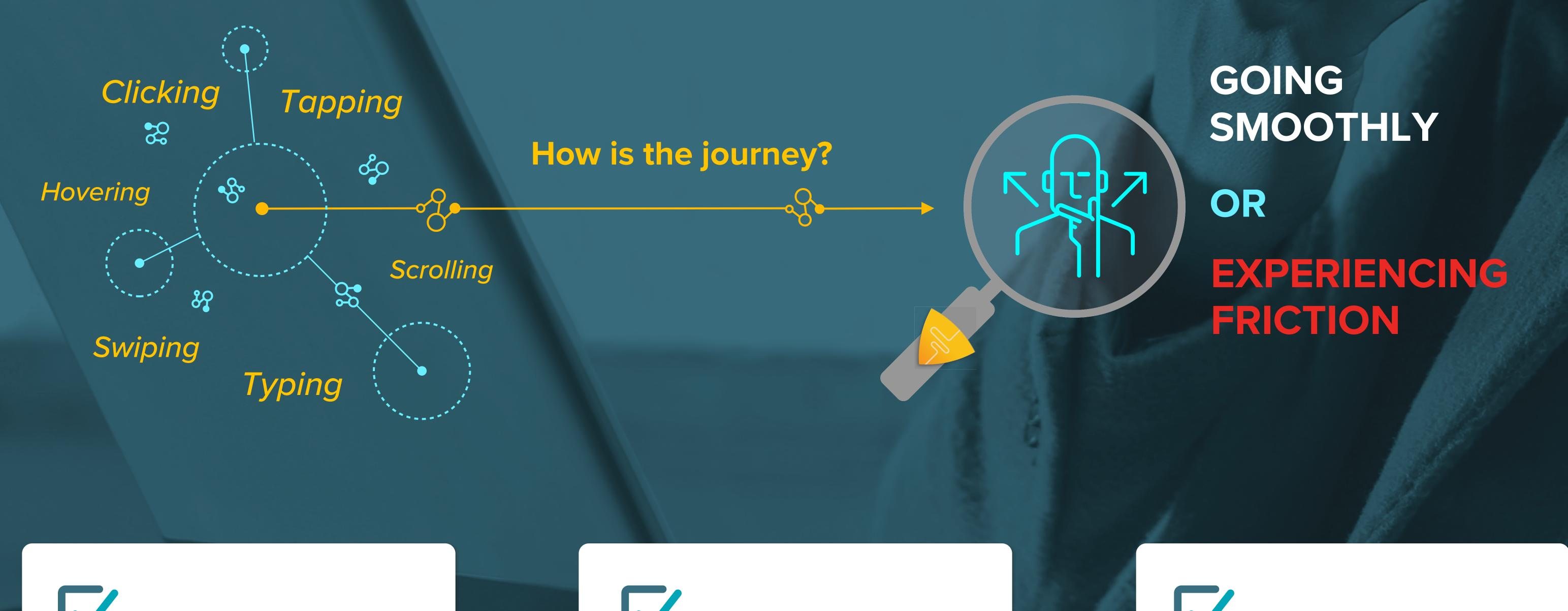
FRICTION INDEX® PLATFORM

FRICTION IS KILLING CONVERSION

Locate and reduce friction throughout the digital experience for increased conversion

Hard-to-find friction points within the digital customer journey are easy to spot with Neuro-ID's Friction Index[®] Platform. Through the lens of real-time behavior, detect root causes of frustration, confusion, hesitation and more by measuring and monitoring digital friction. Then... eliminate it!





REDUCE ABANDONMENT

IMPROVE THE CUSTOMER

EXPERIENCE

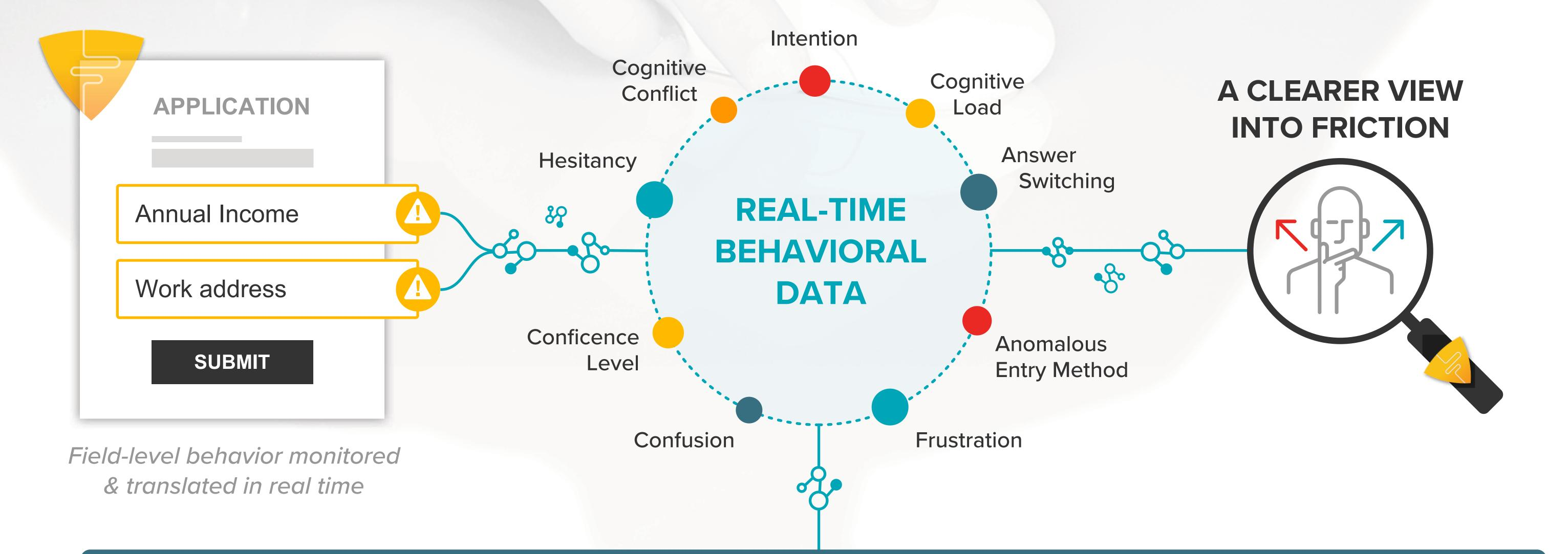
INCREASE CONVERSION

© 2021 Neuro-ID. All Rights Reserved.

neuro-id.com

BEHAVIOR REFLECTS STATE OF MIND

Neuro-ID provides a real-time behavioral lens into the experience and potential friction of a digital interaction, so costly pain points can be quickly revealed and fixed



FRICTION INDEX PLATFORM



Behavioral data, visualized through a user-friendly dashboard UI



...and delivered via export or API for analysis & real-time decisioning

CROWD ANALYSIS

BEHAVIORAL CLUSTERS

SESSION SNAPSHOTS



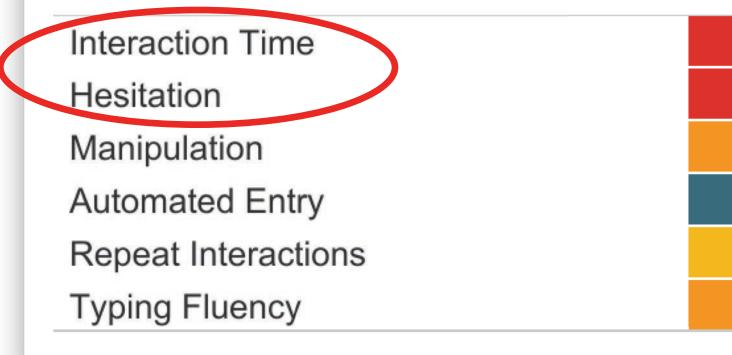
Explore crowd-level friction, CX pain points and behaviors where drop-offs occur

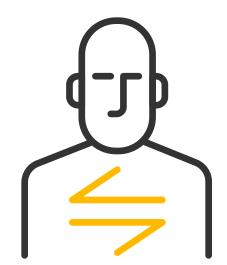




Surface meaningful patterns of behavior representing friction, leading to abandonment

Invitation Code Input Field: Friction Index: 82 Last Field Percentage: 26.1% Total Interacted: 1,074





Study and identify the specific behaviors connected to different forms of friction



- Friction on the Income field
- Low typing fluency
- Excessive time spent answering
- **Dropped off just before the last step** of the application

Get Day-1 value with Neuro-ID

Go to neuro-id.com/schedule-a-demo or contact sales@neuro-id.com

© 2021 Neuro-ID. All Rights Reserved.

