

Estimating Sheet - DECRA Tile & DECRA Shake - Battens

| EI | AL ROOFING | Proj | ect Name: | Date: | | |
|--|---|---|--|-------------------------------------|---|-------|
| | Desc | ription | Profile | Color | Calculations | Total |
| A) | 20 panels | RA Tile s per square re - min pitch 3:12 | | | Squares x 20 = Panels (8-12% Waste Factor) | |
| A) | DECRA Shake 22.4 panels per square 12-5/8" exposure - min pitch 3:12 | | | | Squares x 22.4 = Panels (8-12% Waste Factor) | |
| | DECRA Til | e Panel Vent | | | Ventilation Calculator available at www.decra.com | |
| · | DECRA Sha | ke Panel Vent | | | Ventilation Calculator available at www.decra.com | |
| B) | ①Tile Hip & Ridge ②Shake Hip & Ridge Tile End Cap Shake End Cap | | 14-1/2" exposure 12-5/8" exposure | | Linear Feet x 12 ÷ Exposure = Pieces Needed As needed for hip, ridge & rake/gable | |
| | | | Tile Shake | | As needed for closure at hip, ridge & rake/ gable at eave | |
| | DECRA Ridge Vent (2) 20' rolls / package | | (2) 2-1/2" W x 1" H x 20' L | | Linear Feet Ridge ÷ 20 (2) = Rolls Needed Ventilation Calculator available at www.decra.com | |
| C) | 3.5" Fascia Metal (Eave) Flashing 5" Fascia Metal (Eave) Flashing 6'6" Length | | | | Linear Feet ÷ 6 = Pieces Needed (Includes 6" Overlap) | |
| D) | Valley Metal "W" Style Valley 6'6" Length | Valley Metal "U" Style Valley 6'6" Length | \sim | "W": Brown Paint "U": Stone Coat | (When estimating allow for 6" overlap) | |
| E) | Underpan Tile 16-1/2" x 24" Shake 14-5/8" x 24" (Use with Non-Lead Pipe Jacks) | | Tile Shake | n/a | 1 per Roof Penetration | |
| F) | Side Flashing Roof-to-Wall Counter Flashing | | 6'6" Length | | Linear Feet ÷ 6 = Pieces Needed (Includes 6" Overlap) | |
| Flat Sheet 16" x 54" Color Coordinated Corrosion ¹ Resistant Screws* #9 Hex (1/4" diameter) x 1-1/2" long | | | | | | |
| | | | 500 pc / bag 4 bags / box | | 1 Bag Per 4 Squares | |
| | Touch-Up Kit or Use at penetrations | 5 lb. Bag of Chip s, transitions & panels | Bag of stone chip & cartridge of roof sealant or 5 lb. Bag of Chip | | | |
| | 2x2 Timber (Non-Treated) (So | | 100 Linear Feet per Square on Tile 110 Linear Feet per Square on Shake | n/a | | |
| 1x4 Counter Battens ² (Sourced Locally) | | | 60 Linear Feet per Square (Use when roofing "over" irregular existing materials to level the deck) | n/a | | |

¹If nails are used in lieu of screws for panel fastening, use black 8d corrosion resistant box nails, full head, sourced locally. ²Battens and counterbattens use 16d common nails.

Colors: (Tile) Charcoal, Chestnut, Garnet, Granite Grey, Sea Green, Shadowood, Terracotta, Weathered Timber (Shake) Charcoal, Chestnut, Granite Grey, Sea Green, Shadowood, Weathered Timber

*CONSULT LOCAL BUILDING CODES. **HIGH WIND AREAS REQUIRE ADDITIONAL FASTENERS. COPPER AND LEAD ACCESSORIES ARE NOT TO BE USED DUE TO DISSIMILAR METAL REACTION. This estimate is provided in good faith and should not be assumed to reflect the exact components required to roof this plan. DECRA Roofing Systems will not be held liable for the accuracy of this estimate.





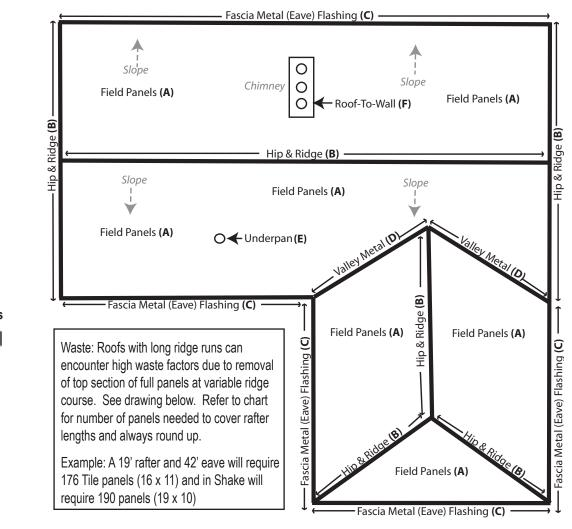
- (8-12% waste) DECRA Tile 20 panels per square DECRA Shake 22.4 panels per square
- (B) Hip & Ridge (hip, ridge, rake/gable)
 Tile Hip & Ridge (barrels)
 14-1/2" exposure
 Shake Hip & Ridge
 12-5/8" exposure
- (C) Fascia Metal (Eave) Flashing 3.5" vertical face (tear-off or new) 5" vertical face (roof over)
- (D) "W" & "U" Valley Metal, 6' 6" lengths

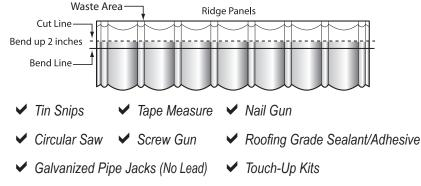


- (E) Underpan Use with non-lead pipe jacks Tile 16-1/2" x 24" Shake 14-5/8" x 24"
- (F) Side Flashing

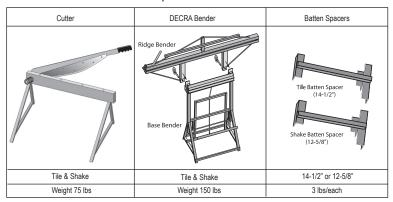
4" Face, "Z" Bar counter flashing







- ✓ Batten Fasteners (16d Nails or 3-1/2" Screws)
- ✓ Observe Local Code Requirements



| Tile T Shake | | | | | | | | | |
|---------------|-----|-------------|---------------|-----|------------|--|--|--|--|
| Tile | | | j Sna | | | | | | |
| Rafter Length | ¥ E | Eave Length | Rafter Length | V E | ave Length | | | | |
| 1' 2" | 1 | 4' 2" | 12.5" | 1 | 4' 3" | | | | |
| 2' 4.5" | 2 | 8' 4" | 2' 1" | 2 | 8' 6" | | | | |
| 3' 7" | 3 | 12' 6" | 3' 1.75" | 3 | 12' 9" | | | | |
| 4' 9.5" | 4 | 16' 8" | 4' 2.25" | 4 | 17' | | | | |
| 6' | 5 | 20' 10" | 5' 3" | 5 | 21' 3" | | | | |
| 7' 2.5" | 6 | 25' | 6' 3.5" | 6 | 25' 6" | | | | |
| 8' 5" | 7 | 29' 2" | 7' 4" | 7 | 29' 9" | | | | |
| 9' 7.5" | 8 | 33' 4" | 8' 4.75" | 8 | 34' | | | | |
| 10' 10" | 9 | 37' 6" | 9' 5.5" | 9 | 38' 3" | | | | |
| 12' | 10 | 41' 8" | 10' 6" | 10 | 42' 6" | | | | |
| 13' 3" | 11 | 45' 10" | 11' 6" | 11 | 46' 9" | | | | |
| 14' 5.5" | 12 | 50' | 12' 7.25" | 12 | 51' | | | | |
| 15' 8" | 13 | 54' 2" | 13' 8" | 13 | 55' 3" | | | | |
| 16' 10.5" | 14 | 58' 4" | 14' 8.5" | 14 | 59' 6" | | | | |
| 18' | 15 | 62' 6" | 15' 9" | 15 | 63' 9" | | | | |
| 19' 3.5" | 16 | 66' 8" | 16' 9.75" | 16 | 68' | | | | |
| 20' 6" | 17 | 70' 10" | 17' 10.5" | 17 | 72' 3" | | | | |
| 21' 8.5" | 18 | 75' | 18' 11" | 18 | 76' 6" | | | | |
| 22' 11" | 19 | 79' 2" | 19' 11.75" | 19 | 80' 9" | | | | |
| 24' 1.5" | 20 | 83' 4" | 21' | 20 | 85' | | | | |

Panels Needed

Use as guide only

For Installation Questions Call DECRA Roofing Systems at 800-258-9740