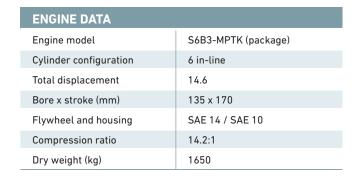


S6B3-MPTK (PACKAGE) 345 - 380 kW | PROPULSION **NOT REGULATED**

MITSUBISHI MARINE ENGINE

RELIABLE MECHANICAL ENGINE





Method of operation	4-stroke, water-cooled diesel engine, with direct-injection, turbocharger, air-cooler, built-up heat exchanger and sea water pump
Cooling method	separate high and low temperature cooling circuit; charge air cooler directly cooled by sea water (intercooler)

RATING ^{1,2}					
Rating	UCD	UCD	UCD	HD	
Output (kW)	242	308	345	380	
Output (bhp)	325	413	463	510	
Engine speed (rpm)	1800	1940	1940	2000	
Emissions		not regulated			

¹ For rating definitions, please see our website. ² Atmospheric condition: barometic pressure: 100kPa, ambient temperature: 298K, relative humidity: 30%.



STANDARD AND OPTIONAL EQUIPMENT

STANDARD EQUIPMENT

Governor (mandatory)

• Mechanical governor, RSUV type

Fuel system

- Flexible fuel supply and return hoses
- Fuel feed pump
- Fuel fine filters, change-over type
- Fuel injection pump
- Dual walled high-pressure fuel lines including alarm switch fuel leakage
- Fuel injectors
- Fuel oil / water separator (filter)

Lubricating oil system

- Oil drain connection
- Wet type oil pan with inspection covers
- Oil pressure pump, gear driven
- Lubricating oil filters, change-over type
- By-pass filter
- Oil cooler with thermostat
- Piston cooling through oil injectors
- Lubricating oil drain pump (wing pump)

Starting and electrical system

- Electric starter (Earth floated 24V)
- Alternator
- Stop solenoid (ETS)
- Battery switch

Cooling system

- Heat exchanger / header tank, mounted on engine, including piping and level switch and seawater pump (TK)
- Flexible pipe sets for seawater
- Sea water filter

Air inlet system

- Mitsubishi turbocharger
- Air inlet silencer with pre-cleaner
- Inlet air aftercooler or intercooler
- Inlet manifolds or ducts

Exhaust system

• Flexible expansion joint

Other

- Mounting brackets for rigid mounting
- Flywheel and housing, SAE standard
- Torsional vibration damper

OPTIONAL EQUIPMENT

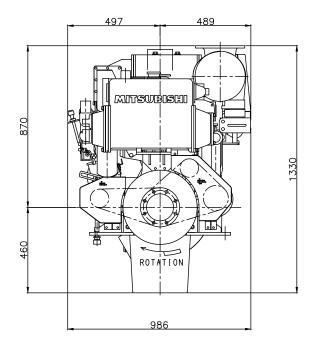
Classification

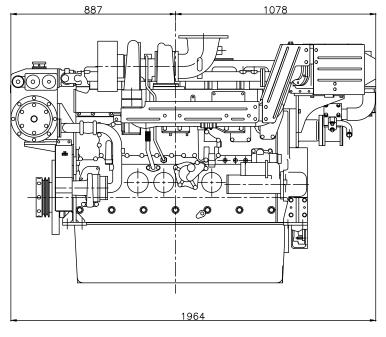
We are cooperating with many of the major classification societies.

Monitoring system

 Monitoring system (incl. sensors on engine, wiring to junction box, 1 x engine room panel, 1 wheel house panel).

DIMENSIONS





More information

MOVE THE WORLD FORW➤RD MITSUBISHI

CS-M-S6B3-MPTK (P)-2102V1.0