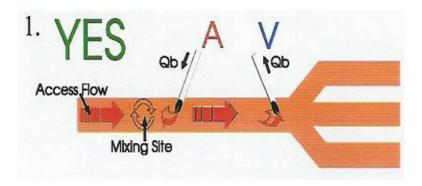
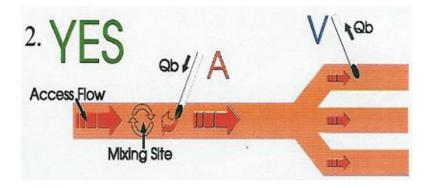
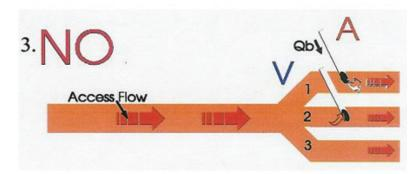
Where to Cannulate Arteriovenous Fistulas (AVFs) with Branches to Obtain Any Transonic Measurements

The diagrams below show cannulation sites in surgical or endovascular-created AVFs with branches. Note: The arterial needle should be inserted facing the direction of blood inflow entering the AV fistula.







Diagrams courtesy of Meditor.

