Safety Card: TikTok

TikTok is a free social media platform used to create and share short videos. TikTok rules require the user to be 13 or older to use it and with parental consent if you're under 18. Users are able to create videos of themselves lip-syncing that can last up to 60 seconds. You are able to watch other user's streams & videos, you may be exposed to inappropriate content.

Stay safe on TikTok using the instructions on their **Digital Wellbeing** section, **Blocking** & **Reporting** below.

🔓 Digital Wellbeing

Set up Restricted Mode, Screen Time Management on your TikTok app:

- > Tap on \aleph in the bottom right corner of the app.
 - Tap on 💻 in the right hand corner of your profile.
- Scroll down and tap on **Digital Wellbeing**.

× Block

Block a user using these simple instructions;


- Go to the user you wish to block.
- 🔪 Tap on 🐽
 - Tap on **Block** and then **confirm**.

💶 Report

Report a user using these simple instructions;

- Go to the user you wish to report.
- Tap on ••• and then select **Report.**
- Tap on **Report Account** or **Report Content**.
- Then select the reason why you are reporting.
- Select **submit**.





newsroom.tiktok.com


14:20







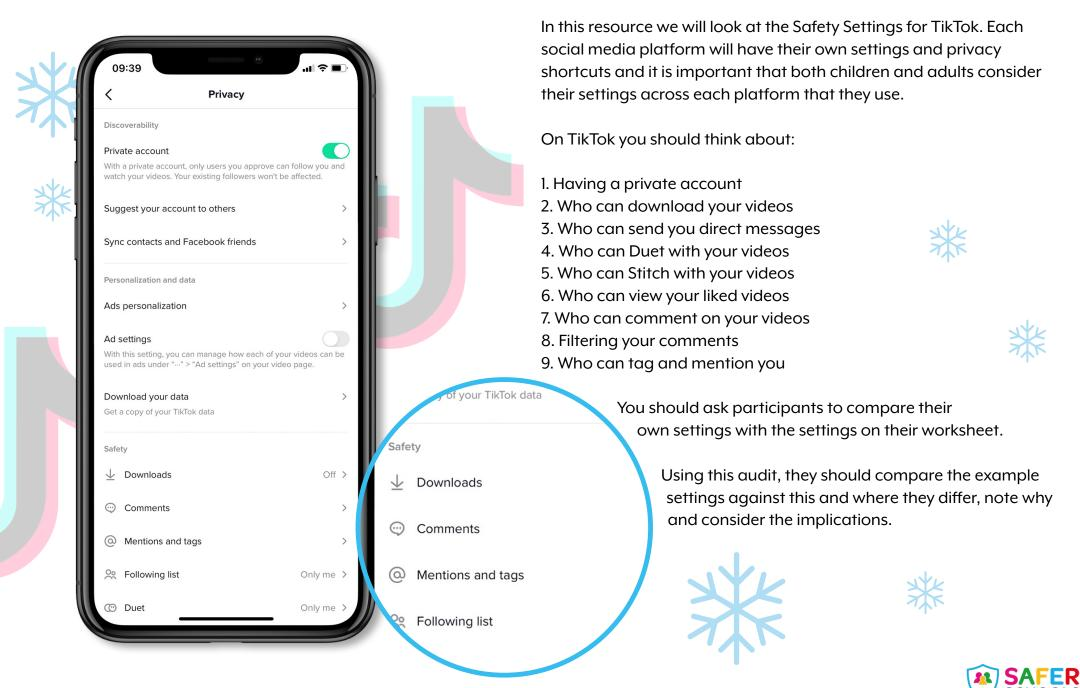






© Ineqe Group Ltd 2021

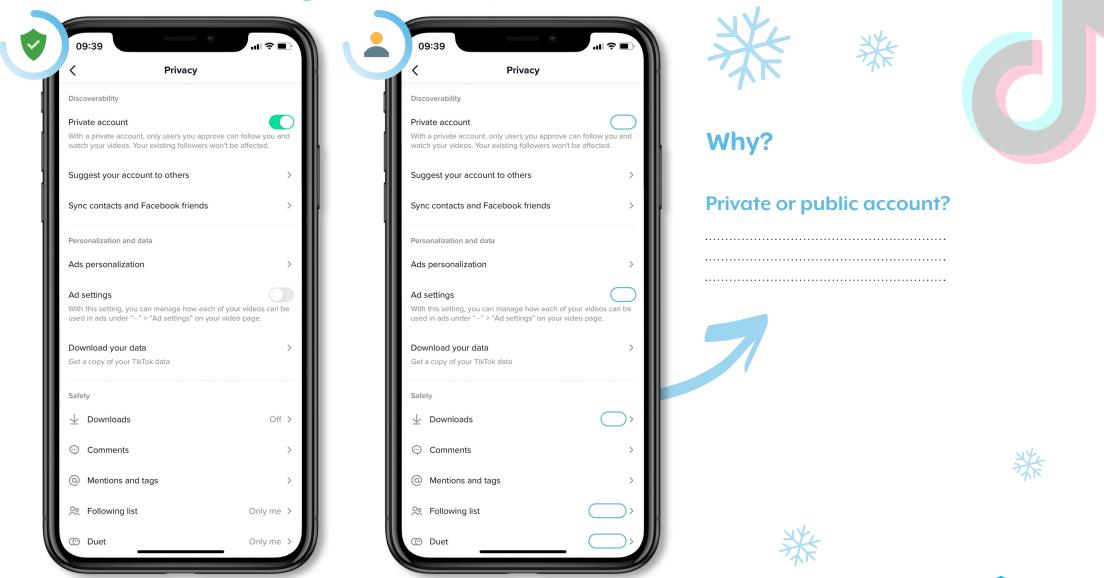
SAFETY AUDIT: TIKTOK



PRIVATE ACCOUNT

Compare the example settings on the first phone against your own privacy settings. The first phone shows the recommended settings. Observe the first phone. On the second phone, note what your settings are and then write down why.

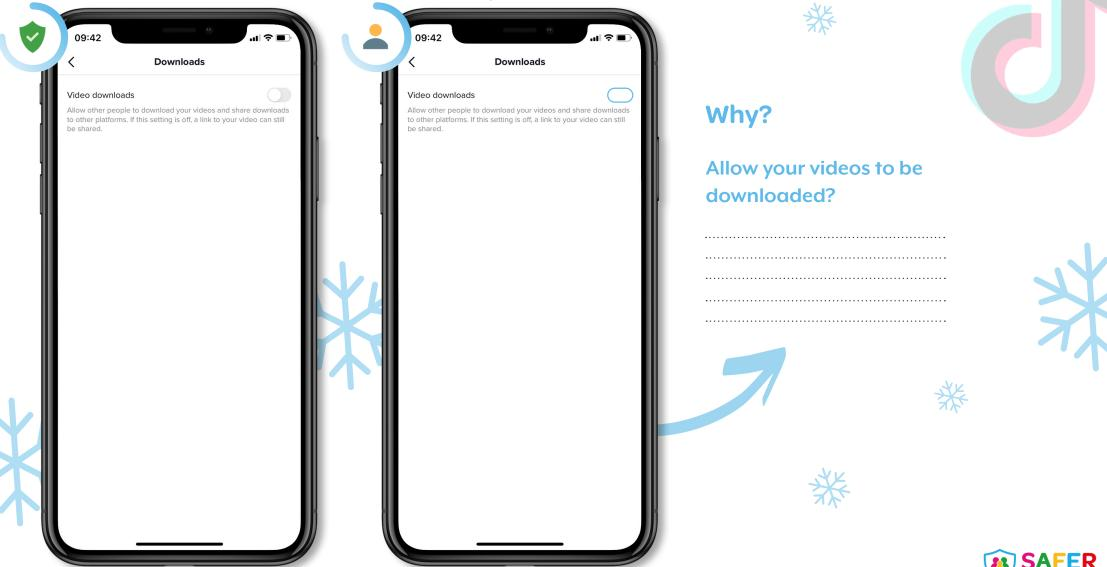
Recommended Settings



DOWNLOADING VIDEOS

Please note. If you already have your account set to private, videos downloads are automatically switched off and not possible. Compare the example settings on the first phone against your own 'download video' settings. The first phone shows the recommended settings. Observe the first phone. On the second phone, note what your settings are and then write down why.

Recommended Settings

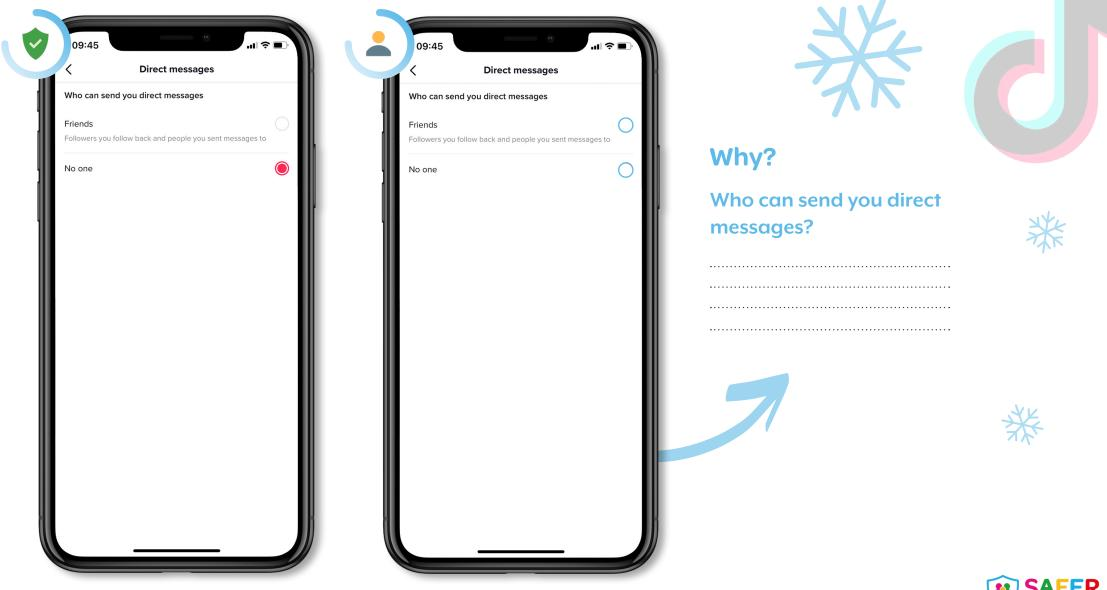


DIRECT MESSAGES

Compare the example settings on the first phone against your own TikTok direct messages settings. The first phone shows the recommended settings. Observe the first phone. On the second phone, note what your settings are and then write down why.

Recommended Settings

What do you use?

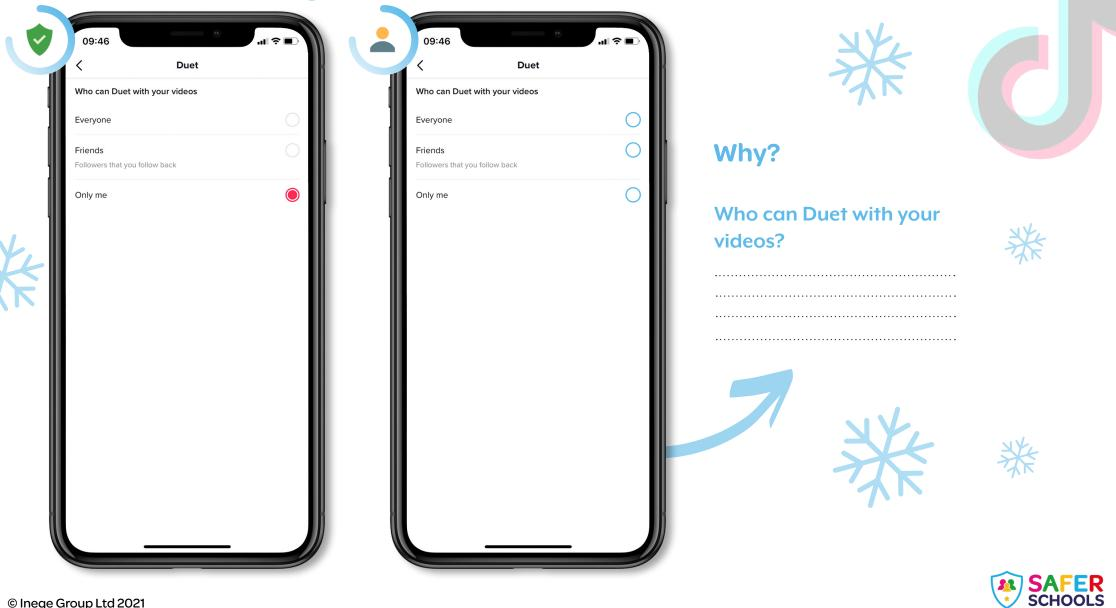


SCHOOLS

DUETS

Compare the example settings on the first phone against your own TikTok Duet settings. The first phone shows the recommended settings. Observe the first phone. On the second phone, note what your settings are and then write down why.

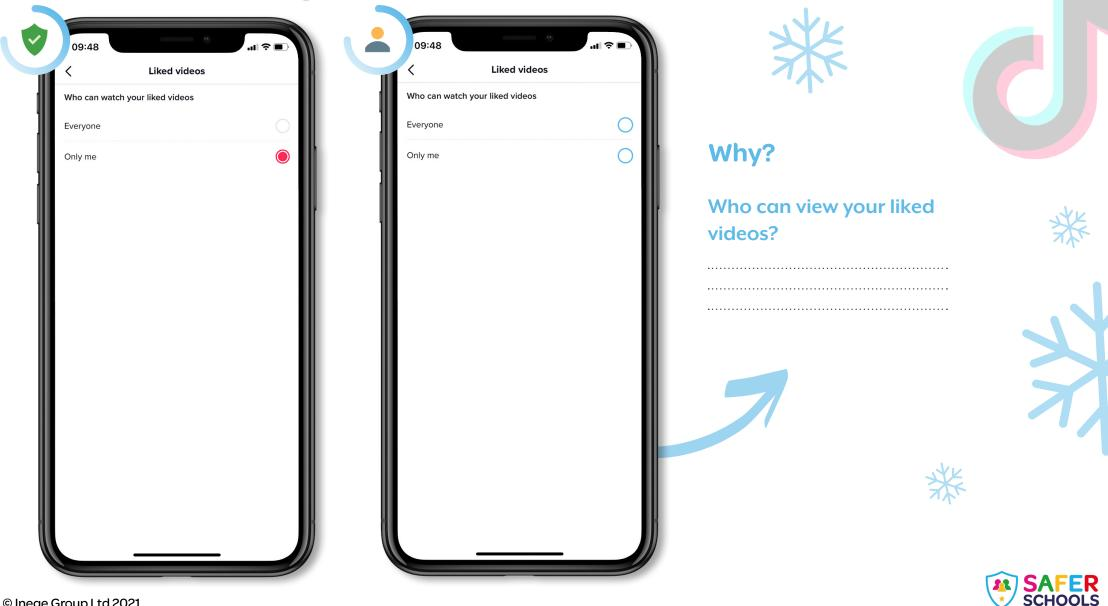
Recommended Settings



LIKED VIDEOS

Compare the example settings on the first phone against your own liked photos settings. The first phone shows the recommended settings. Observe the first phone. On the second phone, note what your settings are and then write down why.

Recommended Settings



TAGGING & MENTIONING

Compare the example settings on the first phone against your own comment settings. The first phone shows the recommended settings. Observe the first phone. On the second phone, note what your settings are and then write down why.

Recommended Settings

What do you use?

Who can tag you Choose who can tag you in their videos	
Everyone	\bigcirc
People you follow	
Friends Followers that you follow back	0
No one	
Who can mention you	
Choose who can mention you in their descriptions, sti and stories	ckers, comments,
Everyone	\bigcirc
People you follow	\bigcirc
Friends	\bigcirc
No one	۲
Inbox message preferences	
When you're mentioned	

Who can tag you	
Choose who can tag you in their videos	
Everyone	0
People you follow	0
Friends	0
Followers that you follow back	
No one	0
Who can mention you	
Who can mention you Choose who can mention you in their descriptio and stories	ns, stickers, comments,
Choose who can mention you in their descriptio	~
Choose who can mention you in their descriptio and stories	~
Choose who can mention you in their descriptio and stories Everyone	ns, stickers, comments,
Choose who can mention you in their description and stories Everyone People you follow	~
Choose who can mention you in their description and stories Everyone People you follow Friends	~



Why?

Who can tag or mention you?









COMMENTING & FILTERING

Compare the example settings on the first phone against your own liked comment settings. The first phone shows the recommended settings. Observe the first phone. On the second phone, note what your settings are and then write down why. Comment filter settings can be changed up to 5 times a day.

Recommended Settings

can comment on your videos one ds ers that you follow back ne ent filters all comments t comments on your videos will be hidden unless you ve them. spam and offensive comments t comments that may be offensive or spam will be hidden you approve them.
ds ers that you follow back ne ent filters all comments t comments on your videos will be hidden unless you ve them. spam and offensive comments t comments that may be offensive or spam will be hidden
ers that you follow back ne ent filters all comments t comments on your videos will be hidden unless you ye them. spam and offensive comments t comments that may be offensive or spam will be hidden
ne ent filters all comments t comments on your videos will be hidden unless you ve them. spam and offensive comments t comments that may be offensive or spam will be hidden
ent filters all comments t comments on your videos will be hidden unless you ve them. spam and offensive comments t comments that may be offensive or spam will be hidden
all comments t comments on your videos will be hidden unless you ve them. spam and offensive comments t comments that may be offensive or spam will be hidden
t comments on your videos will be hidden unless you ve them. spam and offensive comments t comments that may be offensive or spam will be hidden
ve them. spam and offensive comments t comments that may be offensive or spam will be hidden
t comments that may be offensive or spam will be hidden
keywords
t comments with specified keywords on your videos will be n unless you approve them.
reywords
ent management
w filtered comments >>
w nitered comments

What do you use?

< Comments	
Who can comment on your videos	
Everyone	0
Friends Followers that you follow back	0
No one	0
Comment filters	
Filter all comments Recent comments on your videos will be hidden ur approve them.	nless you
Filter spam and offensive comments Recent comments that may be offensive or spam w unless you approve them.	vill be hidden
Filter keywords Recent comments with specified keywords on your hidden unless you approve them.	r videos will be
Add keywords	
Comment management	
Review filtered comments	>
Only approved comments will be displayed.	



Why?

Who can comment on your videos?

What are your comment filter settings?





