

Soofa Sign Digital Screen
Hero Layout Specs





Soofa Sign Hero Layout

How It Works

Soofa Signs feature a rotation of prominent ads, local events, a dedicated section for community content and city PSAs, a live twitter feed, and a live weather update.

To engage as many people as possible, design your ad to be viewable from a distance. That doesn't mean that every word needs to be visible from 25 feet away, but you want both your main headline and overall design to command attention.

Uncompressed JPG or PNG File Size <4MB

Greyscale Color Mode Dimensions: 2160px x 2160px

150 DPI Display size: 25 in x 25 in





Soofa Sign Hero Layout

Best Practices



Design in grayscale with a lot of contrast

Design for pedestrian traffic with logical hierarchy

Have one call to action in mind when designing

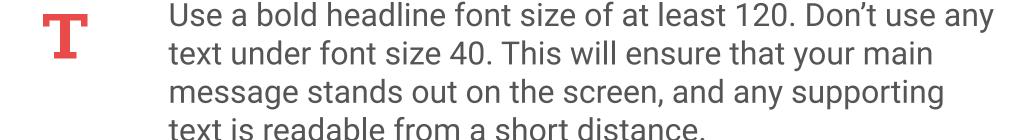
Design and deliver multiple versions of your content for the campaign

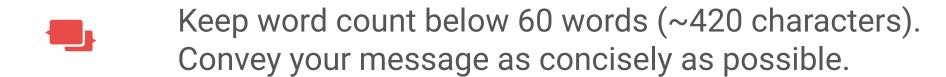


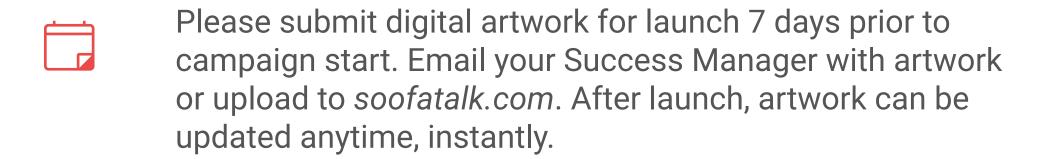
Use an image, pattern, or illustration in your design. Other content blocks on Soofa Signs are text-based, so using imagery creates visual interest.



Use black backgrounds with white text. Negative space on the Soofa Sign layout is white, so content with a black background stands out the most. If using a white a background, consider adding a thick border (Soofa will add a thin border to all content automatically). Avoid grey backgrounds.









Soofa Sign Hero Layout

Examples of Successful Content





